









CITY OF ROCKLIN

Capital Improvement Plan 2020-2024



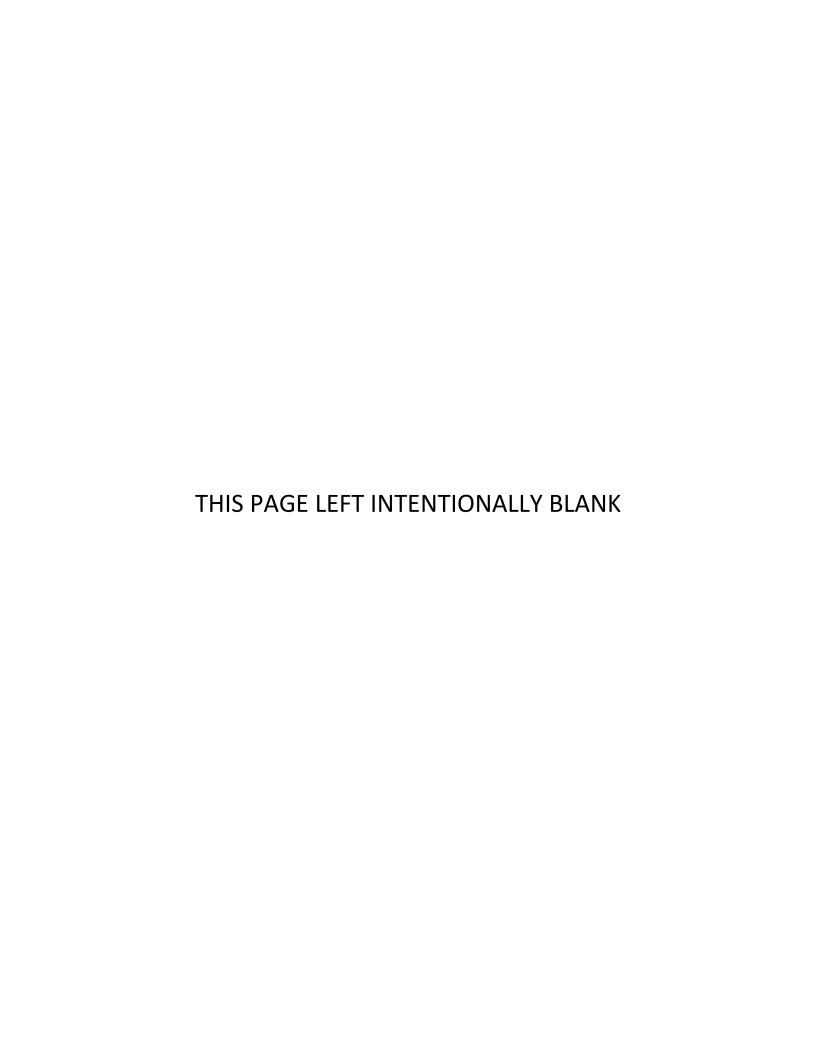



TABLE OF CONTENTS

EXECUTIVE SUMMARY1
RECOMMENDED CIP LIST BY FUNDING SOURCE
2020-2024 CAPITAL PROJECTS
TRAFFIC IMPACT FEES AND CAPITAL IMPROVEMENT PROGRAM79
2020-2024 CAPITAL PURCHASES89
CAPITAL IMPROVEMENT PLAN121
CAPITAL IMPROVEMENT PLAN POLICIES123
CAPITAL IMPROVEMENT PLAN TIMELINE125



EXECUTIVE SUMMARY

CAPITAL IMPROVEMENT PLAN

The City of Rocklin Capital Improvement Plan (CIP) is a planning document that sets forth the City's capital improvements for the next five years to ensure that municipal infrastructure, facilities, and equipment are appropriate and adequate to serve the needs of the people of the City of Rocklin.

The CIP determines the timing, sequence, and location of capital projects/capital equipment requests. The CIP is dynamic. Each year, all projects and equipment purchases included within the plan are reviewed and requests for new projects/equipment purchases are considered. Pursuant to the City's Strategic Plan, Community Plan, and long-range planning objectives, each project/equipment request is analyzed according to need, relative priority, and the City's ability to implement it using available resources. Adjustments are made to existing capital projects and purchases due to changes in the conditions and/or timeline needs. A CIP committee has been formed and is comprised of representatives from Finance, Engineering, Public Services, as well as the City Manager, to review and score all capital requests.

A CIP project, by definition, must include the following:

- Relatively high monetary value (greater than \$10,000 for equipment, \$5,000 for grants, and \$100,000 for capital projects)
- Long life (greater than five years)
- Result in the creation, or revitalization, of a capital asset

Some examples of a CIP project would be the remodel or expansion of existing facilities, purchasing vehicles/other large equipment, and street construction or reconstruction.

Projects and capital purchases identified in the CIP are guided by various development plans and policies established by the City Council and City Administration. Some of the studies and documents that influence the CIP include: The General Plan, Pavement Management Plan, Storm Drain Master Plan, Park Reserve Study, Facilities Reserve Study, City Council Policies, Administrative Policies, and the City of Rocklin's Mission Statement and Core Values.

The CIP Committee is recommending the following Capital Projects and Capital Purchases:

Capital Projects

Eighteen (18) projects are ongoing, span multiple years, and have already received approval/funding:

ADA Transition Plan Annual Road Resurfacing City Hall Refurbishment Citywide Dig Outs Fire 1 and Fire 2 Remodels Granite Drive Median Johnson Springview Park – Lift Station Johnson Springview Park - Pavilions Johnson Springview Park - Splash Pad Mission Hills Reconstruction Pacific Street Roundabout Police Department Parking Lot Portable Green Room Sceptre Drive and Camelot Drive Repair Sierra College Blvd. Reconstruction (Clover Valley to City Limit) Sierra College Blvd. Reconstruction (Rocklin Road to El Don Drive) Stormwater Pipe Replacement Traffic Signal ITS

Five (5) projects are new and funding has been identified:

China Garden Erosion and Drainage Improvements
Kathy Lund Park – AB Parking Lot
Northwest Rocklin Annexation Sewer
Rocklin Road Bike / Pedestrian
Sunset Whitney Recreation Area (SWRA) Improvements

Eight (8) projects have been identified and are unfunded:

B Street Pedestrian Corridor
Johnson Springview Park - Parking Lot
Kathy Lund Park - Parking Lot
Quarry District Alley Work
Quarry Park - Parking Lot
Railroad Avenue North West Extension
Railroad Avenue Roadway Extension
Rocklin Road Sidewalk and Center Island

Capital Purchases

Equipment

SCBA and Breathing Air Compressor
Use of Force Video Simulator
Fire: Engine Equipment, Hose, and Rescue Equipment

Vehicles

New/Used vehicles will be purchased:

- One (1) Crafco Patcher Hot Mastic / Sealant Melter
- One (1) Gator / Field Maintenance Equipment
- One (1) Landscape Truck

Existing vehicles up for replacement:

- Two (2) Police vehicles
- One (1) Dump Truck
- One (1) Vactor Truck
- One (1) Parks Truck
- One (1) Chevy Trailblazer

The City's Annual Budget specifically identifies capital projects and purchases. Each must have approved funding by the City Council before work begins.

The City recognizes the on-going responsibility to maintain and improve its capital infrastructure and facilities to meet the demands of a dynamic city. The five (5) year CIP is based on City Council and Administration's recognition of the need to have a comprehensive and financially balanced plan.

Traffic Impact Fees and Capital Improvement Program

Consistent with the Rocklin General Plan, new development in the City will occur, generating additional traffic throughout the City and contributing to the degradation of traffic levels of service. Street improvements necessary to maintain acceptable levels of service are identified in the Circulation Element of the General Plan, along with various methods of financing these improvements. One of these methods is the Traffic Impact Fee. The purpose of the Traffic Impact Fee is to finance street improvements to reduce the impacts caused by new development within the City.

A study was conducted dated May 23, 2007 (Resolution 2007-126) and amended to update the Traffic Impact Fee on July 26, 2011 (Resolution 2011-125). The purpose of the study was to determine roadway improvement needs, improvement costs, and a fee

determination. Impact fees collected shall only be used to finance the street improvements described or identified within the "City of Rocklin Traffic Impact Fees and Capital Improvement Program" (the "Fee Report").

The City is currently working with Fehr and Peers to update the existing "Fee Report". However, it will be at least a year before the update will be completed.

This CIP document contains the following:

Executive Summary
Recommended CIP List by Funding Resource
2020-2024 Capital Project Requests
City of Rocklin Capital Improvement Plan – Roadway Improvement Needs
2020-2024 Capital Purchase Requests
Capital Improvement Plan
Capital Improvement Plan Policies
Capital Improvement Plan Timeline

Capital Improvement Plan FY 2019 - 2020 by Funding Source

Fund 120 (General Fund - Streets Maintenance)	
Annual Road Resurfacing	805,000
Stormwater Pipe Replacement	150,000
Total Fund 120	955,000
Fund 205 (SB1 - RMRA)	
Mission Hills Reconstruction	747,500
Sierra College Blvd. (Rocklin Road to El Don)	345,000
Total Fund 205	1,092,500
Fund 210 (SB 325 - Sales Tax)	_,
ADA Transition Plan	200,600
China Garden Erosion and Drainage Improvements	100,000
Granite Drive Median	70,000
Sceptre Drive & Camelot Drive Repair	240,000
Sierra College Blvd. (Clover Valley to City Limit)	172,500
Traffic Signal ITS	68,400
Total Fund 210	851,500
Fund 212 (Bicycle & Pedestrian)	031,300
Rocklin Road Bike / Ped	205,600
Total Fund 212	205,600
Fund 235 (Landscaping & Lighting 2)	
Traffic Signal ITS	222,600
Total Fund 235	222,600
Fund 240 (Streets Grants)	,,,,,
Citywide Dig Outs	2,875,000
Pacific Street Roundabout	3,220,000
Total Fund 240	6,095,000
Fund 257 (CDBG - HUD Entitlement)	2,000,000
ADA Transition Plan	190,000
Total Fund 257	190,000
Fund 302 (Traffic Circulation Impact Fee)	
Traffic Signal ITS	100,000
Total Fund 302	100,000
Fund 304 (Capital Construction Impact Fee)	
Johnson Springview Park - Lift Station	320,000
Johnson Springview Park - Pavilions	529,000
Kathy Lund Park - AB Parking Lot	51,800
Portable Green Room	50,000
Sunset Whitney Recreation Area Improvements	200,000
Total Fund 304	1,150,800
Fund 306 (Whitney Ranch Trunk Sewer)	
Northwest Rocklin Annexation Sewer	40,000
Total Fund 306	40,000
Fund 311 (Rocklin PFA - Capital)	
City Hall Refurbishment	550,000
Fire 1 and Fire 2 Remodel	1,120,000
Johnson Springview Park - Splash Pad	798,800
Police Department Parking Lot	220,000
Total Fund 311	2,688,800
Capital Equipment and Fleet	
Equipment Requests	591,300
Fleet Requests	889,100
Total	1,480,400
Total 2019-2020 Capital Improvement Plan	15,072,200

THIS PAGE LEFT INTENTIONALLY BLANK

CAPITAL PROJECTS

THIS PAGE LEFT INTENTIONALLY BLANK

2020-2024 Capital Improvement Plan Project Requests

Project	Page	Prior Years	2019-2020 Budget	2020-2021 Budget	2021-2022 Budget	2022-2023 Budget	2023-2024 Budget	Unfunded	Project Total	Fund	Justification
ADA Transition Plan	15	495,400	390,600	414,600	414,600	414,600	414,600	1	2,544,400	210 257	As identified in Strategic Plan 1.3 – Implement the ADA Transition Plan. Existing ADA barriers need to be identified, prioritized, and repaired as required by law.
Annual Road Resurfacing	17	805,000	805,000	805,000	805,000	805,000	805,000		4,830,000	120 201 210	This is a yearly cost for road resurfacing throughout the City to extend the original construction life of road pavement; thereby saving the City major paving costs. City roads are prioritized according to the Pavement Condition Index.
B Street Pedestrian Corridor	19							1,265,000	1,265,000	UNFD	The B Street corridor will enhance parks, open space, and trail opportunities by connecting Johnson Springview Park with the new Heritage Park corridor. This will aid in moving the community around the Quarry District area.
China Garden Erosion and Drainage Improvements	21		100,000						100,000	210	Surface stormwater run off has proven to be an erosion issue around a 10 inch diameter pipe that the City of Rocklin installed to capture concentrated run off flows, and it must be corrected to prevent further erosion.
City Hall Refurbishment	23	96,500	550,000						646,500	311	City Hall is in need of repair due to the age of the building and failing materials.
Citywide Dig Outs	25		2,875,000						2,875,000	240	Removing and replacing of asphalt needs to be done as part of general repairs. This is necessary to preserve the roadways and is needed to prevent major rehabilitation in the coming years.
Fire 1 and Fire 2 Remodel	27	510,200	1,120,000						1,630,200	311	The existing fire stations are outdated and remodels are necessary to bring the stations up to todays standards. Also included in the project are various amenities that will update portions of the building, landscape areas, etc., in and around Fire Station 1.
Granite Drive Median	29		70,000	1,006,300					1,076,300	210 240	The median will promote traffic safety by limiting the movements to businesses and housing along Granite Drive. The lighting scheme and landscaping design will enhance the aesthetics of the Granite Drive corridor.

0 of 126

2020-2024 Capital Improvement Plan Project Requests

Project	Page	Prior Years	2019-2020	2020-2021	2021-2022 Budget	2022-2023	2023-2024	Unfunded	Project	Fund	Justification
Johnson Springview Park - Lift Station	31	38,000	320,000	Budget	Budget	Budget	Budget		Total 358,000	304	The existing Lift Station was installed during the original restroom construction. While it has incurred some minor upgrades over the years, the system is outdated, frequently breaks down, and will not handle the anticipated growth of the park.
Johnson Springview Park - Parking Lot	33							345,000	345,000	UNFD	We are experiencing an increase in attendance at the park due in part to special events and sports activities, which fill the existing parking lots to capacity. With the anticipated opening of venues in the Quarry District and the possible connection to Peter Hill Heritage Park via B Street, the need for additional parking is required. Paving the vacant area at the park will help alleviate parking congestion.
Johnson Springview Park - Pavilions	35		529,000						529,000	304	Johnson Springview Park is a highly visited community park with aging infrastructure. The existing shade covers, concrete, and seating area are past their useful life and in need of replacement.
Johnson Springview Park - Splash Pad	37	175,000	798,800						973,800	311	This project was identified as a recommendation for Johnson Springview Community Park per the Parks and Trails Master Plan.
Kathy Lund Park - AB Parking Lot	39		51,800						51,800	304	There is currently not enough on-site parking to meet the demands for tournaments and other large sporting events. An AB parking lot was discussed in part by City Council in relationship to the construction of townhomes adjacent to the park site. This lot will cover approximately 31,460 sq. ft. and will provide approximately 60-64 parking spaces.
Kathy Lund Park - Parking Lot	41							299,000	299,000	UNFD	We are experiencing an increase in attendance at the park due in part to sports activities, special events, and the reopening of the water park after several years of drought. With this increase, the need for additional parking is required. Paving the vacant area at the park will help alleviate parking congestion.
Mission Hills Reconstruction	43	441,500	747,500	839,500	690,000	977,500			3,696,000	205	Pavement is beyond preventative maintenance and past its useful life. This is part of the pavement Management Plan previously approved by Council.

Project	Page	Prior Years	2019-2020 Budget	2020-2021 Budget	2021-2022 Budget	2022-2023 Budget	2023-2024 Budget	Unfunded	Project Total	Fund	Justification
Northwest Rocklin Annexation Sewer	45		40,000		600,000				640,000	306	Per Development Agreements, the City is responsible for making needed upgrades once a predetermined number of building permits are issued for this area. The Community Development Department is tracking these permits and estimates that construction activities could warrant these improvements within the next two to three fiscal years. Once constructed, future maintenance and ownership will be that of SPMUD.
Pacific Street Roundabout	47	766,200	3,220,000						3,986,200	210 240	A traffic study conducted by Omni-Means has indicated the LOS is unacceptable due to the addition of new developments (i.e. Rocklin Commons and other developments) in the vicinity along Granite Drive. Replacing the signals will lead to an acceptable LOS and reduced traffic conflicts. Rocklin Road pavement has deteriorated and has had no structural overlays in the last 10 years.
Police Department Parking Lot	49	1,500	220,000						221,500	100 311	Current parking is limited. This new parking area will provide additional parking for citizens conducting business with the Police Department, as well as providing additional parking for special events and activities at Quarry Park.
Portable Green Room	51	150,000	50,000						200,000	304	The Green Room was previously located on the Administration side of Fire Station No. 23. That area is currently undergoing renovation as part of the Fire Station No. 23 remodel. The new location of the Green Room will be directly behind the Quarry Stage and will provide direct access for the entertainers.
Quarry District Alley Work	53							822,300	822,300	UNFD	Currently the dirt alleyways discharge storm water directly into the drainage system. Paving the alleys will allow for the proper drainage through the system and will tie into the eradication of blight in the area.
Quarry Park - Parking Lot	55							253,000	253,000	UNFD	This project works in conjunction with the possible relocation of Memorial Park.

2020-2024 Capital Improvement Plan Project Requests

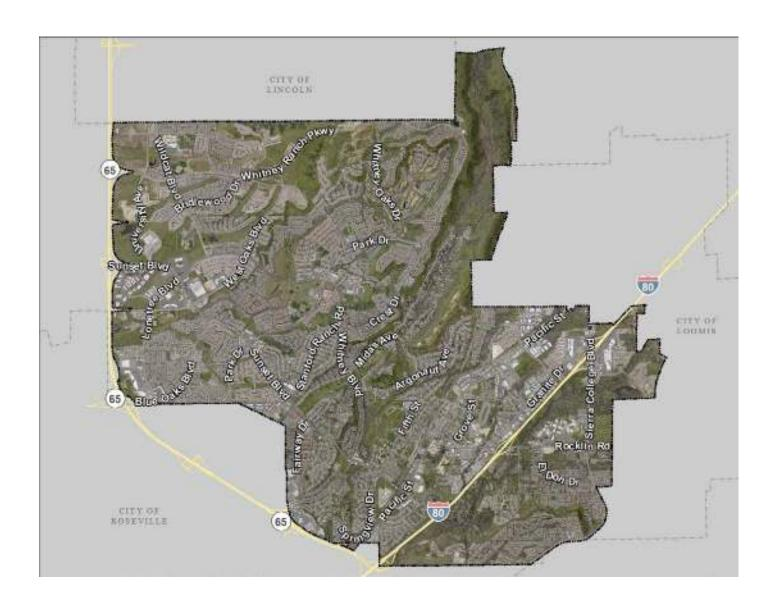
Project	Page	Prior	2019-2020	2020-2021	2021-2022	2022-2023	2023-2024	Unfunded	Project	Fund	Justification
Project	Page	Years	Budget	Budget	Budget	Budget	Budget	Official	Total	runa	Justification
Railroad Avenue North West Extension	57							2,530,000	2,530,000	UNFD	This project will provide a roadway connection and additional parking to support public transit and Quarry District development in the area. This land can only be used for parking and the construction of a roadway, per the purchase agreement with Union Pacific Railroad.
Railroad Avenue Roadway Extension	59							3,277,500	3,277,500		This project will provide public parking for development in the downtown area and serve as a roadway connection for Railroad Avenue between Midas Avenue and Rocklin Road.
Rocklin Road Bike / Ped	61	4,100	205,600						209,700	212	Realigning and reconstructing the north side of Rocklin Road, between I-80 and Granite Drive, will improve traffic/bike/ pedestrian flow along this stretch of roadway.
Rocklin Road Sidewalk and Center Island	63	6,700						977,500	984,200	210 UNFD	This project will realign Rocklin Road, improve traffic flow, and construct and incorporate the sidewalk, center island, and intersection.
Sceptre Drive and Camelot Drive Repair	65	21,200	240,000	240,000					501,200	210	As a result of the natural road settling (over 20 years), on both Sceptre Drive and Camelot Drive along the creek crossing, undulations in the roadway and along the sidewalk have occurred resulting in drainage issues and are creating ADA barriers on the sidewalk.
Sierra College Blvd. Reconstruction (Clover Valley to City Limit)	67		172,500		718,800				891,300	210	The north portion of Sierra College Blvd. is failing and needs to be reconstructed. This will involve the reconstruction of the travel way and will not include the shoulders.
Sierra College Blvd. Reconstruction (Rocklin Road to El Don Drive)	69		345,000	345,000					690,000		The north portion of Sierra College Blvd. is failing and needs to have a partial reconstruction. This will involve a partial reconstruction of both the travel way and shoulders.
Stormwater Pipe Replacement	71	N/A	150,000	632,500	632,500	632,500	632,500	11,988,800	14,668,800	210 UNFD	The MB report has identified over \$14.3 million dollars of CIP work over the next 5 years. Approximately \$9,000,000 for the replacement of corrugated metal pipe, \$1,200,000 for major outfall work and \$4,000,000 for other pipes that are reaching their end of life-cycle.

2020-2024 Capital Improvement Plan Project Requests

Project	Page	Prior Years	2019-2020 Budget	2020-2021 Budget	2021-2022 Budget	2022-2023 Budget	2023-2024 Budget	Unfunded	Project Total	Fund	Justification
Sunset Blvd. Sidewalk	73			130,600					130,600	212	The Developer is installing sidewalk, curb, and gutter along the development on Sunset Blvd., resulting in a gap left between their property line and Coronado Way. This project will fill in the gap between the existing sidewalk and the proposed development and create a continuous path.
Sunset Whitney Recreation Area Improvements	75		200,000						200,000		Work necessary to open a portion of the Sunset Whitney Recreation Area to the public for use as walking trails.
Traffic Signal ITS	77	128,200	391,000					2,584,500	3,103,700	210 235 302 UNFD	As past and forecasted future performance of investments continue to influence project decisions, the ability for Rocklin to implement systems to collect data that can be used to generate measurable and comparable performance indicators will be critical. With an ITS Master Plan, Rocklin will have the ability to develop and evaluate mitigation measures for peak hour traffic congestion.

Totals 3,639,500 13,591,800 4,413,500 3,860,900 2,829,600 1,852,100 24,342,600 54,530,000

PROJECT TITLE	DEPARTMENT	CONSTRUCTION YEAR
ADA Transition Plan	Public Services	Multiple Years



1 Project Name 2 Department ADA Transition Plan Public Services

3 Location

Various locations throughout the City. HUD Entitlement funds can only be used in specific areas.

4 Description

Upgrade existing curbs, gutters, and sidewalks for ADA compliance.

5 Justification

Existing ADA barriers need to be identified, prioritized, and repaired as required by law.

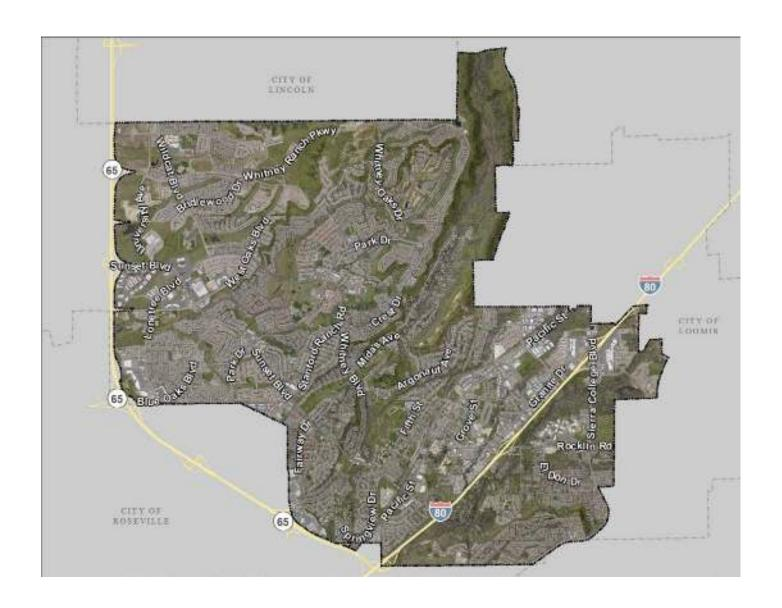
6 Schedule by Cost Element

Cost Element	Thru FY 17-18	Projected FY 18-19	FY 19-20	FY 20-21	FY 21-22	FY 22-23	FY 23-24	Project Total
Land	-	1	ı	-	-	1	1	•
Planning / Design	-	-	-	-	-	-	-	-
Construction	-	433,700	336,500	360,500	360,500	360,500	360,500	2,212,200
Misc.	-	-	-	-	-	-	-	-
Contingency 15%	-	61,700	54,100	54,100	54,100	54,100	54,100	332,200
Total	-	495,400	390,600	414,600	414,600	414,600	414,600	2,544,400

Funding Source	Thru FY 17-18	Projected FY 18-19	FY 19-20	FY 20-21	FY 21-22	FY 22-23	FY 23-24	Project Total
257 - CDBG HUD	ı	236,800	190,000	214,000	214,000	214,000	214,000	1,282,800
210 - Sales Tax	-	258,600	200,600	200,600	200,600	200,600	200,600	1,261,600
	-	-	-	-	-	-	-	-
	-	-	-	-	-	1	-	-
Total	-	495,400	390,600	414,600	414,600	414,600	414,600	2,544,400

8 Submitting Autho	rity	9 Grant Funding
Submitted by Position	Justin Nartker Director of Public Services	If Matching Grant Funds are Required, the % or \$ Match
Notes		

PROJECT TITLE	DEPARTMENT	CONSTRUCTION YEAR
Annual Road Resurfacing	Public Services	Multiple Years



1 Project Name 2 Department Annual Road Resurfacing Public Services

3 Location

Various streets and roadways within the City Limits

4 Description

Resurface various roadways and streets within the City of Rocklin. This includes the various methods of resurfacing e.g. HDMB, Slurry, etc.

5 Justification

This is a yearly cost for road resurfacing throughout the City to extend the original construction life of road pavement; thereby saving the City major paving costs. City roads are prioritized according to the Pavement Condition Index.

6 Schedule by Cost Element

Cost Element	Thru FY 17-18	Projected FY 18-19	FY 19-20	FY 20-21	FY 21-22	FY 22-23	FY 23-24	Project Total
Land	-	1	ı	1	-	1	1	•
Planning / Design	-	-	-	-	-	-	-	-
Construction	-	700,000	700,000	700,000	700,000	700,000	700,000	4,200,000
Misc.	-	-	-	-	-	-	-	-
Contingency 15%	-	105,000	105,000	105,000	105,000	105,000	105,000	630,000
Total	-	805,000	805,000	805,000	805,000	805,000	805,000	4,830,000

Funding Source	Thru FY 17-18	Projected FY 18-19	FY 19-20	FY 20-21	FY 21-22	FY 22-23	FY 23-24	Project Total
120 - GF Streets	-	-	805,000	-	-	-	-	805,000
201 - Gas Tax	-	500,000	-	405,000	405,000	405,000	405,000	2,120,000
210 - Sales Tax	-	305,000	-	400,000	400,000	400,000	400,000	1,905,000
	-	-	-	-	-	-	-	-
Total	-	805,000	805,000	805,000	805,000	805,000	805,000	4,830,000

8 Submitting Autho	rity	9 Grant Funding
Submitted by Position	Justin Nartker Director of Public Services	If Matching Grant Funds are Required, the % or \$ Match
Notes		

PROJECT TITLE	DEPARTMENT	CONSTRUCTION YEAR
B Street Pedestrian Corridor	Public Services	TBD



1 Project Name 2 Department B Street Pedestrian Corridor Public Services

3 Location

B Street between Front Street and Fifth Street.

4 Description

Convert B Street to a pedestrian friendly green space to improve access between Johnson Springview Park and Heritage Park.

5 Justification

The B Street corridor will enhance parks, open space, and trail opportunities by connecting Johnson Springview Park with the new Heritage Park corridor. This will aid in moving the community around the Quarry District area.

6 Schedule by Cost Element

Cost Element	Thru FY 17-18	Projected FY 18-19	FY 19-20	FY 20-21	FY 21-22	FY 22-23	FY 23-24	Project Total
Land	-	-	-	-	-	-	-	-
Planning / Design	-	-	-	-	-	-	-	100,000
Construction	-	-	-	-	-	-	-	1,000,000
Misc.	-	-	-	-	-	-	-	-
Contingency 15%	-	-	-	-	-	-	-	165,000
UNFUNDED	-	-	-	-	-	-	-	1,265,000

Funding Source	Thru FY 17-18	Projected FY 18-19	FY 19-20	FY 20-21	FY 21-22	FY 22-23	FY 23-24	Project Total
Unfunded	-	-	1	1	1	1	1	1,265,000
	-	1	ı	ı	1	1	1	-
	-	1	ı	ı	ı	ı	ı	-
	-	-	ı	1	ı	-	ı	-
UNFUNDED	-	-	-	-	-	-	-	1,265,000

8 Submitting Author	ity	9 Grant Funding
Submitted by Position	Justin Nartker Director of Public Services	If Matching Grant Funds are Required, the % or \$ Match
Notes		

PROJECT TITLE	DEPARTMENT	CONSTRUCTION YEAR
China Garden Erosion and Drainage	Public Services	FY 19-20



1 Project Name 2 Department China Garden Erosion and Drainage Improvements Public Services

3 Location

Sucker Ravine at China Garden Road

4 Description

Remove/replace existing asphalt curb on the street side of the fence with equivalent product; improve the channelization of concentrated street run-off flows; direct flows to the storm drain pipes and prevents sheet flow over the hinge of the slope.

5 Justification

Surface stormwater run off has proven to be an erosion issue around a 10 inch diameter pipe that the City of Rocklin installed to capture concentrated run off flows, and it must be corrected to prevent further erosion.

6 Schedule by Cost Element

Cost Element	Thru FY 17-18	Projected FY 18-19	FY 19-20	FY 20-21	FY 21-22	FY 22-23	FY 23-24	Project Total
Land	-	-	-	-	-	1	-	-
Planning / Design	-	-	-	-	-	-	-	-
Construction	-	-	86,900	-	-	-	-	86,900
Misc.	-	-	-	-	-	-	-	-
Contingency	-	-	13,100	-	-	1	-	13,100
Total	-	-	100,000	-	-	ı	-	100,000

Funding Source	Thru FY 17-18	Projected FY 18-19	FY 19-20	FY 20-21	FY 21-22	FY 22-23	FY 23-24	Project Total
210 - Sales Tax	ı	-	100,000	1	-	-	ı	100,000
	ı	-	-	1	-	-	ı	ı
	-	-	-	ı	-	ı	ı	-
	-	-	-	1	-	-	-	-
Total	-	-	100,000	-	-	-	-	100,000

8 Submitting Author	ity	9 Grant Funding
Submitted by Position	Justin Nartker Director of Public Services	If Matching Grant Funds are Required, the % or \$ Match
Notes		

PROJECT TITLE	DEPARTMENT	CONSTRUCTION YEAR
City Hall Refurbishment	Public Services	FY 19-20



1 Project Name 2 Department City Hall Refurbishment Public Services

3 Location

3970 Rocklin Road

4 Description

Remodel the current City Hall, which will include new siding, windows, doors, back stairs, 2nd floor deck, dry rot repair, and moisture barrier replacement.

5 Justification

City Hall is in need of repair due to the age of the building and failing materials.

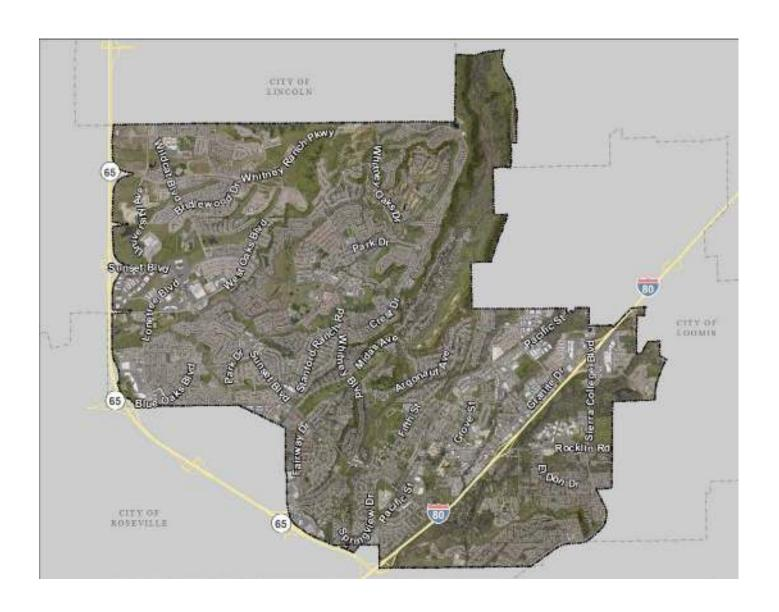
6 Schedule by Cost Element

Cost Element	Thru FY 17-18	Projected FY 18-19	FY 19-20	FY 20-21	FY 21-22	FY 22-23	FY 23-24	Project Total
Land	-	-	-	-	-	1	-	-
Planning / Design	96,500	-	-	-	-	-	-	96,500
Construction	-	-	478,300	-	-	-	-	478,300
Misc.	-	-	-	-	-	-	-	-
Contingency 15%	-	-	71,700	-	-	-	-	71,700
Total	96,500	-	550,000	-	-	-	-	646,500

Funding Source	Thru FY 17-18	Projected FY 18-19	FY 19-20	FY 20-21	FY 21-22	FY 22-23	FY 23-24	Project Total
311 - Rocklin PFA	96,500	-	550,000	-	-	-	ı	646,500
	1	-	-	-	-	-	ı	-
	ı	-	-	-	-	ı	ı	-
	-	-	-	-	-	-	-	-
Total	96,500	-	550,000	-	-	-	-	646,500

8 Submitting Author	ity	9 Grant F	unding
Submitted by Position	Justin Nartker Director of Public Services		hing Grant Funds are Required, % or \$ Match
Notes			

PROJECT TITLE	DEPARTMENT	CONSTRUCTION YEAR
Citywide Dig Outs	Public Services	FY 19-20



1 Project Name 2 Department Citywide Dig Outs Public Services

3 Location

Various streets within the City Limits.

4 Description

Removing and replacing degraded asphalt on various arterial and collector roads in Rocklin.

5 Justification

Removing and replacing of asphalt needs to be done as part of general repairs. This is necessary to preserve the roadways and is needed to prevent major rehabilitation in the coming years.

6 Schedule by Cost Element

Cost Element	Thru FY 17-18	Projected FY 18-19	FY 19-20	FY 20-21	FY 21-22	FY 22-23	FY 23-24	Project Total
Land	-	-	-	-	-	1	-	-
Planning / Design	-	-	-	-	-	-	-	-
Construction	-	-	2,500,000	-	-	-	-	2,500,000
Misc.	-	-	-	-	-	-	-	-
Contingency	-	-	375,000	-	-	-	-	375,000
Total	-	-	2,875,000	-	-	1	-	2,875,000

Funding Source	Thru FY 17-18	Projected FY 18-19	FY 19-20	FY 20-21	FY 21-22	FY 22-23	FY 23-24	Project Total
240 - RSTP	ı	-	2,875,000	-	-	-	1	2,875,000
	ı	-	-	-	-	1	ı	•
	ı	-	-	-	-	ı	ı	-
	1	-	-	-	-	-	-	-
Total	-	-	2,875,000	-	-	-	-	2,875,000

8 Submitting Author	rity	9 Grant Funding
Submitted by Position		If Matching Grant Funds are Required, the % or \$ Match
Notes		

PROJECT TITLE	DEPARTMENT	CONSTRUCTION YEAR
Fire 1 and Fire 2 Remodels	Public Services	FY 18-19 and FY 19-20



1 Project Name 2 Department Fire Station 1 (#23) and 2 (#24) Remodels Public Services

3 Location

Fire Station 1 - 4060 Rocklin Road and Fire Station 2 - 3401 Crest Drive

4 Description

Fire Station 1 interior improvements include the remodeling of offices, restrooms, and dorm. Fire Station 2 improvements include the remodeling of the kitchen and dorm.

5 Justification

The existing fire stations are outdated and remodels are necessary to bring the stations up to today's standards. Also included in the project are various amenities that will update portions of the building, landscape areas, etc., in and around Fire Station 1.

6 Schedule by Cost Element

Cost Element	Thru FY 17-18	Projected FY 18-19	FY 19-20	FY 20-21	FY 21-22	FY 22-23	FY 23-24	Project Total
Land	-	-	-	-	-	-	-	-
Planning / Design	10,200	-	-	-	-	-	-	10,200
Construction	-	434,800	973,900	-	-	-	-	1,408,700
Misc.	-	-	-	-	-	-	-	-
Contingency 15%	-	65,200	146,100	-	-	-	-	211,300
Total	10,200	500,000	1,120,000	-	-	-	-	1,630,200

Funding Source	Thru FY 17-18	Projected FY 18-19	FY 19-20	FY 20-21	FY 21-22	FY 22-23	FY 23-24	Project Total
311 - Rocklin PFA	10,200	500,000	1,120,000	1	-	-	1	1,630,200
	1	-	-	1	-	-	1	1
	ı	-	-	1	-	-	1	-
	ı	-	-	1	-	-	1	-
Total	10,200	500,000	1,120,000	-	-	-	-	1,630,200

8 Submitting Autho	rity	9 Grant Funding
Submitted by Position	Justin Nartker Director of Public Services	If Matching Grant Funds are Required, the % or \$ Match
Notes		

PROJECT TITLE	DEPARTMENT	CONSTRUCTION YEAR
Granite Drive Median	Public Services	FY 20-21



1 Project Name 2 Department Granite Drive Median Public Services

3 Location

Dominguez Road to Sierra College Blvd. (4000 feet).

4 Description

Construct and landscape a median to include double arched light poles.

5 Justification

The median will promote traffic safety by limiting the movements to businesses and housing along Granite Drive. The lighting scheme and landscaping design will enhance the aesthetics of the Granite Drive corridor.

6 Schedule by Cost Element

Cost Element	Thru FY 17-18	Projected FY 18-19	FY 19-20	FY 20-21	FY 21-22	FY 22-23	FY 23-24	Project Total
Land	-	-	-	-	-	1	-	-
Planning / Design	-	-	60,900	-	-	-	-	60,900
Construction	-	-	-	875,000	-	-	-	875,000
Misc.	-	-	-	-	-	-	-	-
Contingency 15%	-	-	9,100	131,300	-	-	-	140,400
Total	-	-	70,000	1,006,300	-	-	-	1,076,300

Funding Source	Thru FY 17-18	Projected FY 18-19	FY 19-20	FY 20-21	FY 21-22	FY 22-23	FY 23-24	Project Total
210 - Sales Tax	-	1	70,000	856,300	1	1	-	926,300
240 - Developer	-	-	ı	150,000	ı	ı	-	150,000
	-	-	ı	-	ı	ı	-	-
	-	-	-	-	ı	-	-	-
Total	-	-	70,000	1,006,300	-	-	-	1,076,300

8 Submitting Author	ity	9 Grant Funding
Submitted by Position	Justin Nartker Director of Public Services	If Matching Grant Funds are Required, the % or \$ Match
Notes		

PROJECT TITLE	DEPARTMENT	CONSTRUCTION YEAR
Johnson Springview Park – Lift Station	Parks and Recreation	FY 19-20



1 Project Name 2 Department Johnson Springview Park - Lift Station Public Services

3 Location

Johnson Springview Community Park at 5480 5th Street.

4 Description

Replace the existing Lift Station that services the restrooms located near the Pavilions and proposed Splash Pad.

5 Justification

The existing Lift Station was installed during the original restroom construction. While it has incurred some minor upgrades over the years, the system is outdated, frequently breaks down, and will not handle the anticipated growth of the park.

6 Schedule by Cost Element

Cost Element	Thru FY 17-18	Projected FY 18-19	FY 19-20	FY 20-21	FY 21-22	FY 22-23	FY 23-24	Project Total
Land	-	-	-	-	-	1	-	-
Planning / Design	-	38,000	-	-	-	-	-	38,000
Construction	-	-	272,000	-	-	-	-	272,000
Misc.	-	-	-	-	-	-	-	-
Contingency 15%	-	-	48,000	-	-	-	-	48,000
Total	-	38,000	320,000	-	-	-	-	358,000

Funding Source	Thru FY 17-18	Projected FY 18-19	FY 19-20	FY 20-21	FY 21-22	FY 22-23	FY 23-24	Project Total
304 - Capital Con.	-	38,000	320,000	1	1	-	1	358,000
	-	-	-	ı	ı	ı	ı	-
	-	-	-	ı	ı	ı	ı	-
	-	-	-	1	ı	-	ı	-
Total	-	38,000	320,000	-	-	-	-	358,000

8 Submitting Author	ity	9 Grant Funding
Submitted by Position	Justin Nartker Director of Public Services	If Matching Grant Funds are Required, the % or \$ Match
Notes		

PROJECT TITLE	DEPARTMENT	CONSTRUCTION YEAR
Johnson Springview Park - Parking Lot	Parks and Recreation	TBD



1 Project Name	2 Department
Johnson Springview Park - Parking Lot	Parks and Recreation

Johnson Springview Community Park at 5480 5th Street.

4 Description

Pave the vacant area adjacent to the volleyball and basketball courts.

5 Justification

We are experiencing an increase in attendance at the park due in part to special events and sports activities, which fill the existing parking lots to capacity. With the anticipated opening of venues in the Quarry District and the possible connection to Peter Hill Heritage Park via B Street, the need for additional parking is required. Paving the vacant area at the park will help alleviate parking congestion.

6 Schedule by Cost Element

Cost Element	Thru FY 17-18	Projected FY 18-19	FY 19-20	FY 20-21	FY 21-22	FY 22-23	FY 23-24	Project Total
Land	-	-	-	-	-	-	-	-
Planning / Design	-	-	-	-	-	-	-	-
Construction	-	-	-	-	-	-	-	300,000
Misc	-	-	-	-	-	-	-	-
Contingency 15%	-	-	-	-	-	-	-	45,000
UNFUNDED	-	-	-	-	-	-	-	345,000

Funding Source	Thru FY 17-18	Projected FY 18-19	FY 19-20	FY 20-21	FY 21-22	FY 22-23	FY 23-24	Project Total
Unfunded	1	-	1	1	-	1	1	345,000
	1	-	1	1	-	-	1	1
	-	-	ı	ı	-	ı	ı	-
	-	-	1	1	-	-	1	-
UNFUNDED	-	-	1	-	-	-	-	345,000

8 Submitting Author	rity	9 Grant Funding
Submitted by Position	Sarah Novo Parks and Recreation Manager	If Matching Grant Funds are Required, the % or \$ Match
Notes		

PROJECT TITLE	DEPARTMENT	CONSTRUCTION YEAR
Johnson Springview Park - Pavilions	Parks and Recreation	FY 19-20



1 Project Name 2 Department Johnson Springview Park - Pavilions Parks and Recreation

3 Location

Johnson Springview Community Park at 5480 5th Street.

4 Description

Replacement of existing pavilion shade covers, concrete, and seating areas.

5 Justification

Johnson Springview Park is a highly visited community park with aging infrastructure. The existing shade covers, concrete, and seating area are past their useful life and in need of replacement.

6 Schedule by Cost Element

Cost Element	Thru FY 17-18	Projected FY 18-19	FY 19-20	FY 20-21	FY 21-22	FY 22-23	FY 23-24	Project Total
Land	-	-	-	-	-	-	-	-
Planning / Design	-	-	60,000	-	-	-	-	60,000
Construction	-	-	400,000	-	-	-	-	400,000
Misc.	-	-	-	-	-	-	-	-
Contingency 15%	-	-	69,000	-	-	-	-	69,000
Total	-	-	529,000	-	-	-	-	529,000

Funding Source	Thru FY 17-18	Projected FY 18-19	FY 19-20	FY 20-21	FY 21-22	FY 22-23	FY 23-24	Project Total
304 - Capital Con	-	-	529,000	ı	-	-	1	529,000
	-	-	ı	ı	-	ı	ı	-
	-	-	ı	ı	-	ı	ı	-
	-	-	ı	1	-	-	-	-
Total	-	-	529,000	-	-	-	-	529,000

8 Submitting Author	rity	9 Grant Funding
Submitted by Position	Sarah Novo Parks and Recreation Manager	If Matching Grant Funds are Required, the % or \$ Match
Notes		

PROJECT TITLE	DEPARTMENT	CONSTRUCTION YEAR
Johnson Springview Park – Splash Pad	Parks and Recreation	FY 19-20



1 Project Name 2 Department Johnson Springview Park - Splash Pad Parks and Recreation

3 Location

Johnson Springview Community Park at 5480 5th Street.

4 Description

Design and install a water play area recreational element at Johnson Springview Community Park.

5 Justification

This project was identified as a recommendation for Johnson Springview Community Park per the Parks and Trails Master Plan.

6 Schedule by Cost Element

Cost Element	Thru FY 17-18	Projected FY 18-19	FY 19-20	FY 20-21	FY 21-22	FY 22-23	FY 23-24	Project Total
Land	-	-	-	-	-	1	-	-
Planning / Design	-	175,000	-	-	-	-	-	175,000
Construction	-	-	694,600	-	-	-	-	694,600
Misc.	-	-	-	-	-	-	-	-
Contingency 15%	-	-	104,200	-	-	-	-	104,200
Total	-	175,000	798,800	-	-	-	-	973,800

Funding Source	Thru FY 17-18	Projected FY 18-19	FY 19-20	FY 20-21	FY 21-22	FY 22-23	FY 23-24	Project Total
311 - Rocklin PFA	-	175,000	798,800	1	-	-	1	973,800
	-	-	1	1	-	-	1	-
	-	-	1	1	-	-	1	-
	-	-	-	1	-	-	-	-
Total	-	175,000	798,800	-	-	-	-	973,800

8 Submitting Author	ity	9 Grant Funding
Submitted by Position	Sarah Novo Parks and Recreation Manager	If Matching Grant Funds are Required, the % or \$ Match
Notes		•

PROJECT TITLE	DEPARTMENT	CONSTRUCTION YEAR
Kathy Lund Park – AB Parking Lot	Parks and Recreation	TBD



1 Project Name	2 Department		
Kathy Lund Park - AB Parking Lot	Parks and Recreation		

Kathy Lund Community Park at 6101 W Oaks Blvd.

4 Description

Create an overflow AB parking lot area.

5 Justification

There is currently not enough on-site parking to meet the demands for tournaments and other large sporting events. An AB parking lot was discussed in part by City Council in relationship to the construction of townhomes adjacent to the park site. This lot will cover approximately 31,460 sq. ft. and will provide approximately 60-64 parking spaces.

6 Schedule by Cost Element

Cost Element	Thru FY 17-18	Projected FY 18-19	FY 19-20	FY 20-21	FY 21-22	FY 22-23	FY 23-24	Project Total
Land	-	-	-	-	-	1	-	-
Planning / Design	-	-	-	-	-	-	-	-
Construction	-	-	45,000	-	-	-	-	45,000
Misc.	-	-	-	-	-	-	-	-
Contingency	-	-	6,800	-	-	-	-	6,800
Total	-	-	51,800	-	-	-	-	51,800

Funding Source	Thru FY 17-18	Projected FY 18-19	FY 19-20	FY 20-21	FY 21-22	FY 22-23	FY 23-24	Project Total
304 - Capital Con.	ı	-	51,800	1	-	-	ı	51,800
	-	-	ı	ı	-	ı	ı	-
	-	-	ı	ı	-	ı	ı	-
	-	-	ı	1	-	-	-	-
Total	-	-	51,800	-	-	-	-	51,800

8 Submitting Author	rity	9 Grant Funding
Submitted by Position	Karen Garner Director of Parks and Recreation	If Matching Grant Funds are Required, the % or \$ Match
Notes		

PROJECT TITLE	DEPARTMENT	CONSTRUCTION YEAR
Kathy Lund Park – Parking Lot	Parks and Recreation	TBD



1 Project Name	2 Department		
Kathy Lund Park - Parking Lot	Parks and Recreation		

Kathy Lund Community Park at 6101 W Oaks Blvd.

4 Description

Extend the existing parking lot which will add approximately 65 parking spaces. The parking lot will be adjacent to the existing water park and church.

5 Justification

We are experiencing an increase in attendance at the park due in part to sports activities, special events, and the reopening of the water park after several years of drought. With this increase, the need for additional parking is required. Paving the vacant area at the park will help alleviate parking congestion.

6 Schedule by Cost Element

Cost Element	Thru FY 17-18	Projected FY 18-19	FY 19-20	FY 20-21	FY 21-22	FY 22-23	FY 23-24	Project Total
Land	-	-	-	-	-	1	-	-
Planning / Design	-	-	-	-	-	-	-	-
Construction	-	-	-	-	-	-	-	260,000
Misc.	-	-	-	-	-	-	-	-
Contingency 15%	-	-	-	-	-	-	-	39,000
UNFUNDED	-	-	-	-	-	-	-	299,000

Funding Source	Thru FY 17-18	Projected FY 18-19	FY 19-20	FY 20-21	FY 21-22	FY 22-23	FY 23-24	Project Total
Unfunded	-	_	-	-	1	1	-	299,000
	-	-	1	1	1	1	-	-
	-	-	1	1	1	1	-	-
	-	-	-	-	-	-	-	-
UNFUNDED	-	-	-	-	-	-	-	299,000

8 Submitting Autho	rity	9 Grant Funding
Submitted by Position		If Matching Grant Funds are Required, the % or \$ Match
Notes		

PROJECT TITLE	DEPARTMENT	CONSTRUCTION YEAR
Mission Hills Reconstruction	Public Services	Multiple Years



1 Project Name 2 Department Mission Hills Reconstruction Public Services

3 Location

Various streets in the Mission Hills, Green Valley Ranch, and Antelope Oaks area.

4 Description

Remove and replace 3" of asphalt on various streets in the Mission Hills, Green Valley Ranch, and Antelope Oaks area.

5 Justification

Pavement is beyond preventative maintenance and past its useful life. This is part of the pavement Management Plan previously approved by Council.

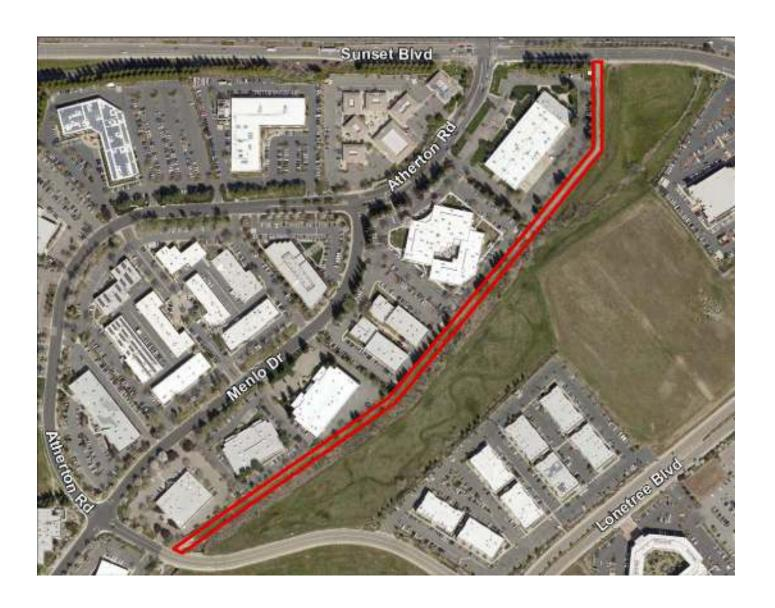
6 Schedule by Cost Element

Cost Element	Thru FY 17-18	Projected FY 18-19	FY 19-20	FY 20-21	FY 21-22	FY 22-23	FY 23-24	Project Total
Land	-	-	-	-	-	1	1	-
Planning / Design	-	-	-	-	-	-	-	-
Construction	-	383,900	650,000	730,000	600,000	850,000	-	3,213,900
Misc.	-	-	-	-	-	-	-	-
Contingency 15%	-	57,600	97,500	109,500	90,000	127,500	-	482,100
Total	-	441,500	747,500	839,500	690,000	977,500	-	3,696,000

Funding Source	Thru FY 17-18	Projected FY 18-19	FY 19-20	FY 20-21	FY 21-22	FY 22-23	FY 23-24	Project Total
205 - SB1 RMRA	ı	441,500	747,500	839,500	690,000	977,500	ı	3,696,000
	ı	-	1	-	-	-	ı	-
	ı	-	1	-	-	-	ı	1
	-	-	-	-	-	-	-	-
Total	-	441,500	747,500	839,500	690,000	977,500	-	3,696,000

8 Submitting Authorit	ty	9 Grant Funding
Submitted by Position	Justin Nartker Director of Public Services	If Matching Grant Funds are Required, the % or \$ Match
Notes		

PROJECT TITLE	DEPARTMENT	CONSTRUCTION YEAR
Northwest Rocklin Sewer	Public Services	FY 19-20



1 Project Name 2 Department Northwest Rocklin Annexation Sewer Public Services

3 Location

East of Atherton Tech Center, South of Sunset Blvd.

4 Description

Upgrade portions of the sewer trunk line that connects to the Northwest Rocklin Annexation Area.

5 Justification

Per Development Agreements, the City is responsible for making needed upgrades once a predetermined number of building permits are issued for this area. The Community Development Department is tracking these permits and estimates that construction activities could warrant these improvements within the next two to three fiscal years. Once constructed, future maintenance and ownership will be that of SPMUD.

6 Schedule by Cost Element

Cost Element	Thru FY 17-18	Projected FY 18-19	FY 19-20	FY 20-21	FY 21-22	FY 22-23	FY 23-24	Project Total
Land	-	-	-	-	-	-	-	-
Planning / Design	-	-	34,800	-	-	-	-	34,800
Construction	-	-	-	-	521,700	-	-	521,700
Misc.	-	-	-	-	-	-	-	-
Contingency	-	-	5,200	-	78,300	-	-	83,500
Total	-	-	40,000	-	600,000	ı	-	640,000

Funding Source	Thru FY 17-18	Projected FY 18-19	FY 19-20	FY 20-21	FY 21-22	FY 22-23	FY 23-24	Project Total
306 - NWRA	1	-	40,000	ı	600,000	-	1	640,000
	ı	-	ı	ı	-	1	ı	•
	-	-	ı	ı	-	ı	ı	-
	-	-	ı	1	-	-	-	•
Total	-	-	40,000	-	600,000	-	-	640,000

8 Submitting Autho	ity	9 Grant Funding
Submitted by Position	Justin Nartker Director of Public Services	If Matching Grant Funds are Required, the % or \$ Match
Notes		

PROJECT TITLE	DEPARTMENT	CONSTRUCTION YEAR
Pacific Street Roundabout	Public Services	FY 19-20



1 Project Name 2 Department Pacific Street Roundabout Public Services

3 Location

Pacific Street at Rocklin Road

4 Description

Replace existing signalized intersection with a multilane roundabout, new pavement, and street lighting system.

5 Justification

A traffic study conducted by Omni-Means has indicated the LOS is unacceptable due to the addition of new developments, i.e. Rocklin Commons and other developments in the vicinity along Granite Drive. Replacing the signals will lead to an acceptable LOS and reduced traffic conflicts. Rocklin Road pavement has deteriorated and has had no structural overlays in the last 10 years.

6 Schedule by Cost Element

Cost	Thru	Projected	FY 19-20	FY 20-21	FY 21-22	FY 22-23	FY 23-24	Project
Element	FY 17-18	FY 18-19	F1 19-20	F1 20-21	L1 51-55	F1 22-23	F1 23-24	Total
Land	1,000	100,000	ı	ı	ı	ı	ı	101,000
Planning / Design	365,200	300,000	-	-	-	-	-	665,200
Construction	-	-	2,500,000	-	-	-	-	2,500,000
Project Management	-	-	300,000	-	-	-	-	300,000
Contingency 15%	-	-	420,000	-	-	-	-	420,000
Total	366,200	400,000	3,220,000	-	-	-	-	3,986,200

Funding Source	Thru FY 17-18	Projected FY 18-19	FY 19-20	FY 20-21	FY 21-22	FY 22-23	FY 23-24	Project Total
210 - Sales Tax	1,000	ı	ı	ı	ı	-	-	1,000
240 - CMAQ	365,200	400,000	3,220,000	ı	ı	-	-	3,985,200
	-	ı	ı	ı	ı	-	-	•
	-	1	ı	1	ı	-	-	-
Total	366,200	400,000	3,220,000	-	-	-	-	3,986,200

8 Submitting Author	ity	9 Grant Funding
Submitted by Position	Justin Nartker Director of Public Services	If Matching Grant Funds are Required, the % or \$ Match0%
		Toll Credits are Being Used
Notes		

PROJECT TITLE	DEPARTMENT	CONSTRUCTION YEAR
Police Department Parking Lot	Public Services	FY 19-20



1 Project Name 2 Department Police Department Parking Lot Public Services

3 Location

Police Station at 4080 Rocklin Road.

4 Description

Add additional paved parking adjacent to the existing parking lot.

5 Justification

Current parking is limited. This new parking area will provide additional parking for citizens conducting business with the Police Department, as well as providing additional parking for special events and activities at Quarry Park.

6 Schedule by Cost Element

Cost Element	Thru FY 17-18	Projected FY 18-19	FY 19-20	FY 20-21	FY 21-22	FY 22-23	FY 23-24	Project Total
Land	-	-	-	-	-	1	-	-
Planning / Design	1,500	-	-	-	-	-	-	1,500
Construction	-	-	191,300	-	-	-	-	191,300
Misc.	-	-	-	-	-	-	-	-
Contingency 15%	-	-	28,700	-	-	-	-	28,700
Total	1,500	-	220,000	-	-	-	-	221,500

Funding Source	Thru FY 17-18	Projected FY 18-19	FY 19-20	FY 20-21	FY 21-22	FY 22-23	FY 23-24	Project Total
311 - Rocklin PFA	-	1	220,000	-	-	1	ı	220,000
100 - GF	1,500	-	-	-	-	ı	ı	1,500
	-	-	-	-	-	ı	ı	•
	-	-	-	-	-	-	-	-
Total	1,500	-	220,000	-	-	-	-	221,500

8 Submitting Author	rity	9 Grant Funding
Submitted by Position	Justin Nartker Director of Public Services	If Matching Grant Funds are Required, the % or \$ Match
Notes		

PROJECT TITLE	DEPARTMENT	CONSTRUCTION YEAR
Portable Green Room	Public Services	FY 18-19 and FY 19-20



1 Project Name	2 Department
Portable Green Room	Public Services

Quarry Park at 4000 Rocklin Road.

4 Description

This is a portable building that will serve as a green room for entertainers, etc. for events and concerts held at the Quarry Park venue.

5 Justification

The Green Room was previously located on the Administration side of Fire Station No. 23. That area is currently undergoing renovation as part of the Fire Station No. 23 remodel. The new location of the Green Room will be directly behind the Quarry Stage and will provide direct access for the entertainers.

6 Schedule by Cost Element

Cost Element	Thru FY 17-18	Projected FY 18-19	FY 19-20	FY 20-21	FY 21-22	FY 22-23	FY 23-24	Project Total
Land	-	-	-	-	-	-	-	-
Planning / Design	-	-	-	-	-	=	-	-
Construction	-	130,400	43,500	-	-	=	-	173,900
Misc.	-	-	-	-	-	-	-	-
Contingency	-	19,600	6,500	-	-	-	-	26,100
Total	-	150,000	50,000	-	-	-	-	200,000

Funding Source	Thru FY 17-18	Projected FY 18-19	FY 19-20	FY 20-21	FY 21-22	FY 22-23	FY 23-24	Project Total
304 - Capital Con.	-	150,000	50,000	1	1	-	1	200,000
	-	1	-	1	1	-	1	-
	-	1	-	ı	ı	-	ı	-
	-	-	-	1	ı	-	ı	-
Total	-	150,000	50,000	-	-	-	-	200,000

8 Submitting Author	ity	9 Grant Funding
Submitted by Position	Justin Nartker Director of Public Services	If Matching Grant Funds are Required, the % or \$ Match
Notes		

PROJECT TITLE	DEPARTMENT	CONSTRUCTION YEAR
Quarry District Alley Work	Public Services	TBD



1 Project Name	2 Department
Quarry District Alley Work	Public Services

See Attached Map

4 Description

Pave alleyways within the Quarry District.

5 Justification

Currently, the dirt alleyways discharge stormwater directly into the drainage system. Paving the alleys will allow for the proper drainage through the system and will tie into the eradication of blight in the area.

6 Schedule by Cost Element

Cost Element	Thru FY 17-18	Projected FY 18-19	FY 19-20	FY 20-21	FY 21-22	FY 22-23	FY 23-24	Project Total
Land	-	-	-	-	-	1	-	-
Planning / Design	-	-	-	-	-	-	-	40,000
Construction	-	-	-	-	-	-	-	675,000
Misc.	-	-	-	-	-	-	-	-
Contingency 15%	-	-	-	-	-	1	-	107,300
UNFUNDED	-	-	-	-	-	-	-	822,300

Funding Source	Thru FY 17-18	Projected FY 18-19	FY 19-20	FY 20-21	FY 21-22	FY 22-23	FY 23-24	Project Total
Unfunded	-	-	1	1	-	-	-	822,300
	ı	-	1	1	-	-	1	1
	-	-	ı	ı	-	ı	ı	-
	-	-	ı	1	-	-	1	-
UNFUNDED	-	-	-	-	-	-	-	822,300

8 Submitting Autho	rity	9 Grant Funding
Submitted by Position Signature	Director of Public Services	If Matching Grant Funds are Required, the % or \$ Match
Notes		

PROJECT TITLE	DEPARTMENT	CONSTRUCTION YEAR
Quarry Park – Parking Lot	Parks and Recreation	TBD



1 Project Name	2 Department
Quarry Park - Parking Lot	Parks and Recreation

Quarry Park at 4000 Rocklin Road.

4 Description

Add approximately 30 to 40 parking spaces that will provide additional parking for Quarry Park, Retail Outlets and City Hall.

5 Justification

This project works in conjunction with the possible relocation of Memorial Park.

6 Schedule by Cost Element

Cost Element	Thru FY 17-18	Projected FY 18-19	FY 19-20	FY 20-21	FY 21-22	FY 22-23	FY 23-24	Project Total
Land	-	-	-	-	-	-	-	-
Planning / Design	-	-	-	-	-	-	-	10,000
Construction	-	-	-	-	-	-	-	210,000
Misc.	-	-	-	-	-	-	-	-
Contingency 15%	-	-	-	-	-	1	-	33,000
UNFUNDED	-	-	-	-	-	-	-	253,000

Funding Source	Thru FY 17-18	Projected FY 18-19	FY 19-20	FY 20-21	FY 21-22	FY 22-23	FY 23-24	Project Total
Unfunded	-	-	-	-	-	-	-	253,000
	1	-	1	-	-	-	1	-
	-	-	ı	-	-	ı	ı	-
	-	-	1	-	-	-	1	-
UNFUNDED	-	-	-	-	-	-	-	253,000

8 Submitting Au	uthorit	У	9 Grant Funding	
Submitte Posi	-	Karen Garner Director of Parks and Recreation		If Matching Grant Funds are Required, the % or \$ Match
Notes				

PROJECT TITLE	DEPARTMENT	CONSTRUCTION YEAR
Railroad Avenue North West Extension	Public Services	TBD



1 Project Name						2 Departme	ent		
Railroad Aver	Railroad Avenue North West Extension Public Services								
3 Location	3 Location								
City property adjac	cent to railroa	ad tracks, and	north of Adv	enture Way.					
4 Description									
Provide roadway c	onnection an	d additional p	oarking.						
5 Justification									
This project will pr in the area. This la Pacific Railroad. 6 Schedule by Cost I	and can only b								
Cost Element	Thru FY 17-18	Projected FY 18-19	FY 19-20	FY 20-21	FY 21-22	FY 22-23	FY 23-24	Project Total	
Land	-	-	-	-	-	-	-	-	
Planning / Design	-	-	-	-	-	-	-	200,000	
Construction	-	-	-	-	-	-	-	2,000,000	
Misc. Contingency 15%	-	-	-	-	-	-	-	330,000	
UNFUNDED	_	_	_	_	_	_	_	2,530,000	
0								_,000,000	
7 Schedule by Fund									
Funding	Thru	Projected						Project	
Source	FY 17-18	FY 18-19	FY 19-20	FY 20-21	FY 21-22	FY 22-23	FY 23-24	Total	
Unfunded							-	2,530,000	
							-	-	
							-	-	
UNFUNDED						_	-	2,530,000	
ONFONDED	-	-	-	-	-	_	-	2,530,000	
8 Submitting Authority 9 Grant Funding									
Submitted by Justin Nartker Position Director of Public Services						ng Grant Fund or \$ Match	ls are Required,		
Notes									

PROJECT TITLE	DEPARTMENT	CONSTRUCTION YEAR
Railroad Avenue Roadway Extension	Public Services	TBD



1 Project Name 2 Department Railroad Avenue Roadway Extension Public Services

3 Location

Railroad Avenue between Cedar Street and Midas Avenue.

4 Description

Construct parking stalls, curb gutter sidewalk (one side), and drainage improvements along Railroad Avenue connecting to Cedar Street and Midas Avenue.

5 Justification

This project will provide public parking for development in the downtown area and serve as a roadway connection for Railroad Avenue between Midas Avenue and Rocklin Road.

** Developer Contribution conditioned on project moving forward.

6 Schedule by Cost Element

Cost Element	Thru FY 17-18	Projected FY 18-19	FY 19-20	FY 20-21	FY 21-22	FY 22-23	FY 23-24	Project Total
Land	-	-	-	-	-	1	-	-
Planning / Design	-	-	-	-	-	-	-	350,000
Construction	-	-	-	-	-	-	-	2,500,000
Misc.	-	-	-	-	-	-	-	-
Contingency 15%	-	-	-	-	-	-	-	427,500
UNFUNDED	-	-	-	-	-	-	-	3,277,500

Funding Source	Thru FY 17-18	Projected FY 18-19	FY 19-20	FY 20-21	FY 21-22	FY 22-23	FY 23-24	Project Total
Unfunded	-	-	-	-	-	-	-	3,027,500
240 - Developer **	-	-	-	-	-	-	-	250,000
	-	-	-	-	-	-	-	-
	-	-	-	-	-	ı	-	-
UNFUNDED	-	-	-	-	-	-	-	3,277,500

8 Submitting Autho	rity	9 Grant Funding
Submitted by Position	Justin Nartker Director of Public Services	If Matching Grant Funds are Required, the % or \$ Match
Notes		

PROJECT TITLE	DEPARTMENT	CONSTRUCTION YEAR
Rocklin Road Bike / Pedestrian	Public Services	FY 19-20



1 Project Name	2 Department
Rocklin Road Bike / Pedestrian	Public Services

Rocklin Road between I-80 and Granite Drive.

4 Description

Realign north side of Rocklin Road between the I-80 off-ramp and Granite Drive. This will encompass realigning roadway, installing bike lane, and connect the existing sidewalk.

5 Justification

Realigning and reconstructing the north side of Rocklin Road, between I-80 and Granite Drive, will improve traffic/bike/pedestrian flow along this stretch of roadway.

6 Schedule by Cost Element

Cost Element	Thru FY 17-18	Projected FY 18-19	FY 19-20	FY 20-21	FY 21-22	FY 22-23	FY 23-24	Project Total
Land	-	-	-	-	-	1	=	-
Planning / Design	-	-	-	-	-	-	-	-
Construction	-	3,600	178,800	-	-	-	-	182,400
Misc.	-	-	-	-	-	-	-	-
Contingency	-	500	26,800	-	-	-	-	27,300
Total	-	4,100	205,600	-	-	ı	-	209,700

Funding Source	Thru FY 17-18	Projected FY 18-19	FY 19-20	FY 20-21	FY 21-22	FY 22-23	FY 23-24	Project Total
212 - Bike Ped	1	4,100	205,600	1	1	-	ı	209,700
	1	-	1	1	1	-	ı	1
	1	-	1	ı	ı	-	1	-
	-	-	1	1	ı	-	-	-
Total	-	4,100	205,600	-	-	-	-	209,700

8 Submitting Author	ity	9 Grant Funding
Submitted by Position	Justin Nartker Director of Public Services	If Matching Grant Funds are Required, the % or \$ Match
Notes		

PROJECT TITLE	DEPARTMENT	CONSTRUCTION YEAR
Rocklin Road Sidewalk and Center Island	Public Services	TBD



1 Project Name 2 Department Rocklin Road Sidewalk and Center Island Public Services

3 Location

Rocklin Road between Granite Drive and the I-80 North West Exit.

4 Description

Adjust Rocklin Road's street alignment and construct sidewalks, a center island, and an intersection. This will improve Rocklin Road's traffic circulation and reduce traffic impediments. The fuel tanks for the prior gas station have been removed and the ROW has been obtained. We have been working with the California State Water Resources Board (CSWRB) and Placer County to determine the full extent of the environmental impacts and requirements. The CSWRB has determined that the ground water is clean, safe and non-toxic.

5 Justification

This project will realign Rocklin Road, improve traffic flow, and construct and incorporate the sidewalk, center island, and intersection.

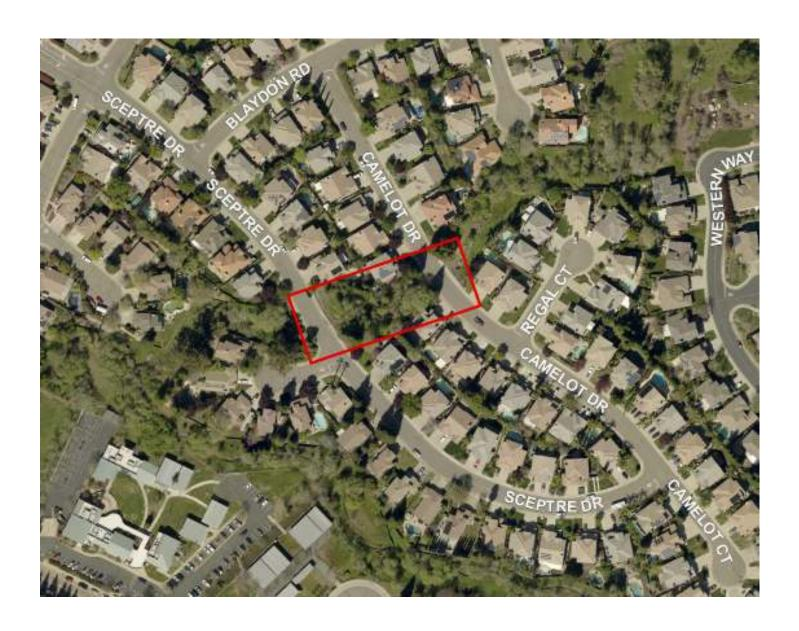
6 Schedule by Cost Element

Cost Element	Thru FY 17-18	Projected FY 18-19	FY 19-20	FY 20-21	FY 21-22	FY 22-23	FY 23-24	Project Total
Land	-	-	-	-	-	1	-	-
Planning / Design	6,700	-	-	-	-	-	-	6,700
Construction	-	-	-	-	-	-	-	850,000
Misc.	-	-	-	-	-	-	-	-
Contingency 15%			-	-	-	-	-	127,500
UNFUNDED	6,700	-	-	-	-	-	-	984,200

Funding Source	Thru FY 17-18	Projected FY 18-19	FY 19-20	FY 20-21	FY 21-22	FY 22-23	FY 23-24	Project Total
210 - Sales Tax	6,700	-	-	1	ı	ı	-	6,700
Unfunded	-	-	-	1	1	ı	-	977,500
	-	-	-	1	ı	ı	-	-
	-	-	-	-	ı	ı	-	-
UNFUNDED	6,700	-	-	-	-	-	-	984,200

8 Submitting Author	ity	9 Grant Funding
Submitted by Position	Justin Nartker Director of Public Services	If Matching Grant Funds are Required, the % or \$ Match
Notes		

PROJECT TITLE	DEPARTMENT	CONSTRUCTION YEAR
Sceptre Drive and Camelot Drive Repair	Public Services	FY 19-20



1 Project Name 2 Department Sceptre Drive and Camelot Drive Repair Public Services

3 Location

Creek Crossing at Sceptre Drive and Camelot Drive.

4 Description

Repair dips and undulations on the roadway along the creek crossing at Sceptre Drive and Camelot Drive.

5 Justification

As a result of the natural road settling (over 20 years), on both Sceptre Drive and Camelot Drive along the creek crossing, undulations in the roadway and along the sidewalk have occurred resulting in drainage issues and are creating ADA barriers on the sidewalk.

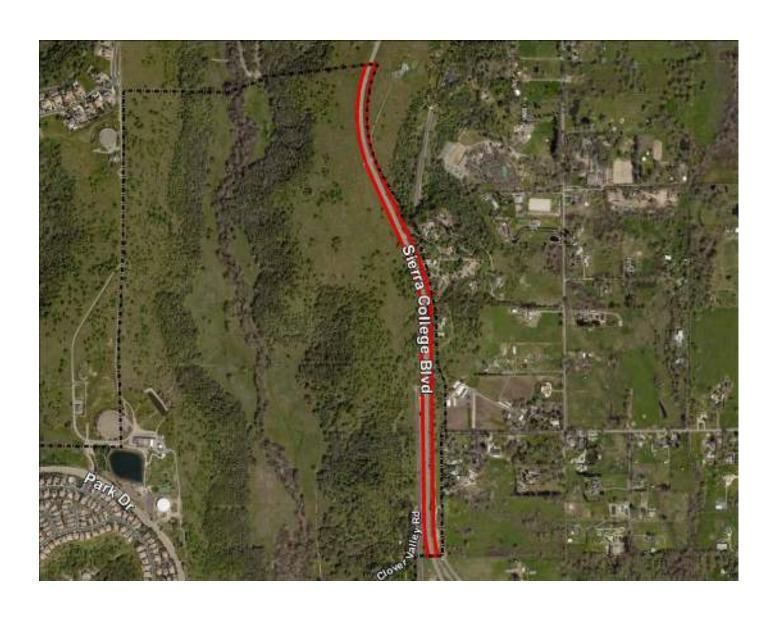
6 Schedule by Cost Element

Cost Element	Thru FY 17-18	Projected FY 18-19	FY 19-20	FY 20-21	FY 21-22	FY 22-23	FY 23-24	Project Total
Land	-	-	-	-	-	1	-	
Planning / Design	21,200	-	-	-	-	-	-	21,200
Construction	-	-	200,000	200,000	-	-	-	400,000
Misc.	-	-	-	-	-	-	-	-
Contingency 20%	-	-	40,000	40,000	-	-	-	80,000
Total	21,200	-	240,000	240,000	-	-	-	501,200

Funding Source	Thru FY 17-18	Projected FY 18-19	FY 19-20	FY 20-21	FY 21-22	FY 22-23	FY 23-24	Project Total
210 - Sales Tax	21,200	-	240,000	240,000	1	-	ı	501,200
	1	-	1	-	1	-	1	-
	1	-	1	-	1	-	1	-
	-	-	-	-	-	-	-	-
Total	21,200	-	240,000	240,000	-	-	-	501,200

8 Submitting Autho	rity	9 Grant Funding
Submitted by Position	Justin Nartker Director of Public Services	If Matching Grant Funds are Required, the % or \$ Match
Notes		

PROJECT TITLE	DEPARTMENT	CONSTRUCTION YEAR
Sierra College Blvd. Reconstruction - Clover Valley to City Limit	Public Services	FY 21-22



1 Project Name	2 Department	
Sierra College Blvd. Reconstruction	Public Services	
(Clover Valley to City Limit)		

Sierra College Blvd. between Clover Valley and the City Limit.

4 Description

Reconstruct this portion of Sierra College Blvd.

5 Justification

The north portion of Sierra College Blvd. is failing and needs to be reconstructed. This will involve the reconstruction of the travel way and will not include the shoulders.

6 Schedule by Cost Element

Cost Element	Thru FY 17-18	Projected FY 18-19	FY 19-20	FY 20-21	FY 21-22	FY 22-23	FY 23-24	Project Total
Land	-	-	-	-	-	1	-	-
Planning / Design	-	-	150,000	-	-	-	-	150,000
Construction	-	-	-	-	625,000	-	-	625,000
Misc.	-	-	-	-	-	-	-	-
Contingency 15%	-	-	22,500	-	93,800	-	-	116,300
Total	-	-	172,500	-	718,800	-	-	891,300

Funding Source	Thru FY 17-18	Projected FY 18-19	FY 19-20	FY 20-21	FY 21-22	FY 22-23	FY 23-24	Project Total
210 - Sales Tax	-	-	172,500	-	718,800	-	ı	891,300
	-	1	-	-	-	-	ı	•
	-	-	-	-	-	-	ı	-
	-	-	-	-	-	-	-	-
Total	-	-	172,500	-	718,800	-	-	891,300

8 Submitting Author	ity	9 Grant Funding		
Submitted by Position	Justin Nartker Director of Public Services	If Matching Grant Funds are Required, the % or \$ Match		
Notes				

PROJECT TITLE	DEPARTMENT	CONSTRUCTION YEAR
Sierra College Blvd. Reconstruction - Rocklin Road to El Don Drive	Public Services	FY 19-20



1 Project Name	2 Department
Sierra College Blvd. Reconstruction (Rocklin Road to El Don Drive)	Public Services
(NOCKIIII NOAU LO EI DOII DIIVE)	

3 Location

Sierra College Blvd. between Rocklin Road and El Don Drive.

4 Description

Reconstruct this portion of Sierra College Blvd.

5 Justification

This portion of Sierra College Blvd. is failing and needs to have a partial reconstruction. This will involve a partial reconstruction of both the travel way and shoulders.


6 Schedule by Cost Element

Cost Element	Thru FY 17-18	Projected FY 18-19	FY 19-20	FY 20-21	FY 21-22	FY 22-23	FY 23-24	Project Total
Land	-	-	-	-	-	1	-	-
Planning / Design	-	-	-	-	-	-	-	-
Construction	-	-	300,000	300,000	-	-	-	600,000
Misc.	-	-	-	-	-	-	-	-
Contingency 15%	-	-	45,000	45,000	-	-	-	90,000
Total	-	-	345,000	345,000	-	-	-	690,000

Funding Source	Thru FY 17-18	Projected FY 18-19	FY 19-20	FY 20-21	FY 21-22	FY 22-23	FY 23-24	Project Total
205 - SB1 RMRA	-	-	345,000	345,000	1	-	1	690,000
	-	-	1	1	1	-	ı	-
	-	-	1	1	1	-	ı	-
	-	-	-	-	-	-	-	-
Total	-	-	345,000	345,000	-	-	-	690,000

8 Submitting Author	rity	9 Grant Funding
Submitted by Position	Justin Nartker Director of Public Services	If Matching Grant Funds are Required, the % or \$ Match
Notes		

PROJECT TITLE	DEPARTMENT	CONSTRUCTION YEAR		
Stormwater Pipe Replacement	Public Services	Multiple Years		



1 Project Name	2 Department
Stormwater Pipe Replacement	Public Services

3 Location

City Wide Area.

4 Description

Repair and replace existing corrugated metal drainage pipe at various locations within the City's storm drain system.

5 Justification

The stormwater assessment report has identified over \$14.3 million dollars of CIP work over the next 5 years. Approximately \$9,000,000 for the replacement of corrugated metal pipe, \$1,200,000 for major outfall work and \$4,000,000 for other pipes that are reaching their end of life-cycle.

6 Schedule by Cost Element

Cost Element	Thru FY 17-18	Projected FY 18-19	FY 19-20	FY 20-21	FY 21-22	FY 22-23	FY 23-24	Project Total
Land	-	-	-	-	-	1	-	-
Planning / Design	-	-	-	-	-	-	-	-
Construction	-	-	130,400	550,000	550,000	550,000	550,000	2,330,400
Unfunded Constr.	-	-	-	-	-	-	-	11,988,800
Contingency 15%	-	-	19,600	82,500	82,500	82,500	82,500	349,600
Total	-	-	150,000	632,500	632,500	632,500	632,500	14,668,800

Funding Source	Thru FY 17-18	Projected FY 18-19	FY 19-20	FY 20-21	FY 21-22	FY 22-23	FY 23-24	Project Total
210 - Sales Tax	-	1	ı	632,500	632,500	632,500	632,500	2,530,000
120 - GF Streets	-	1	150,000	ı	-	ı	ı	150,000
Unfunded	-	•	•	•	-	1	•	11,988,800
	-	-	-	-	-	-	-	-
Total	-	-	150,000	632,500	632,500	632,500	632,500	14,668,800

8 Submitting Author	ity	9 Grant Funding
Submitted by Position	Justin Nartker Director of Public Services	If Matching Grant Funds are Required, the % or \$ Match
Notes		

PROJECT TITLE	DEPARTMENT	CONSTRUCTION YEAR
Sunset Blvd. Sidewalk	Public Services	FY 20-21



1 Project Name 2 Department Sunset Blvd. Sidewalk Public Services

3 Location

Southerly side of Sunset Blvd.

4 Description

Construct sidewalk, curb, and gutter along Sunset Blvd. from Coronado Way, 600 feet toward South Whitney Blvd.

5 Justification

The Developer is installing sidewalk, curb, and gutter along the development on Sunset Blvd., resulting in a gap left between their property line and Coronado Way. This project will fill in the gap between the existing sidewalk and the proposed development and create a continuous path.

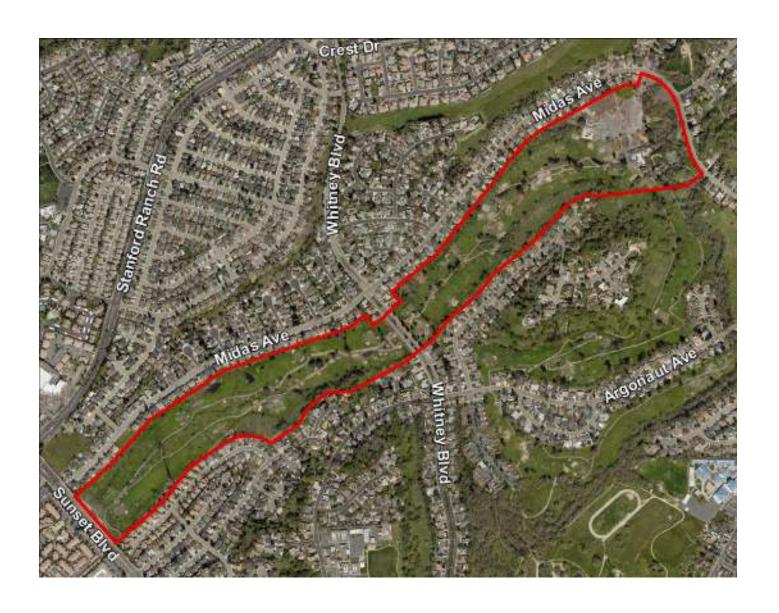
6 Schedule by Cost Element

Cost Element	Thru FY 17-18	Projected FY 18-19	FY 19-20	FY 20-21	FY 21-22	FY 22-23	FY 23-24	Project Total
Land	-	-	-	-	-	1	-	-
Planning / Design	-	-	-	20,000	-	-	-	20,000
Construction	-	-	-	93,600	-	-	-	93,600
Misc.	-	-	-	-	-	-	-	-
Contingency 15%	-	-	-	17,000	-	-	-	17,000
Total	-	-	-	130,600	-	-	-	130,600

Funding Source	Thru FY 17-18	Projected FY 18-19	FY 19-20	FY 20-21	FY 21-22	FY 22-23	FY 23-24	Project Total
212 - LTF Bike Ped	1	1	ı	130,600	1	-	1	130,600
	ı	1	1	1	1	-	ı	1
	1	1	ı	1	ı	-	1	-
	-	-	-	-	-	-	-	-
Total	-	-	-	130,600	-	-	-	130,600

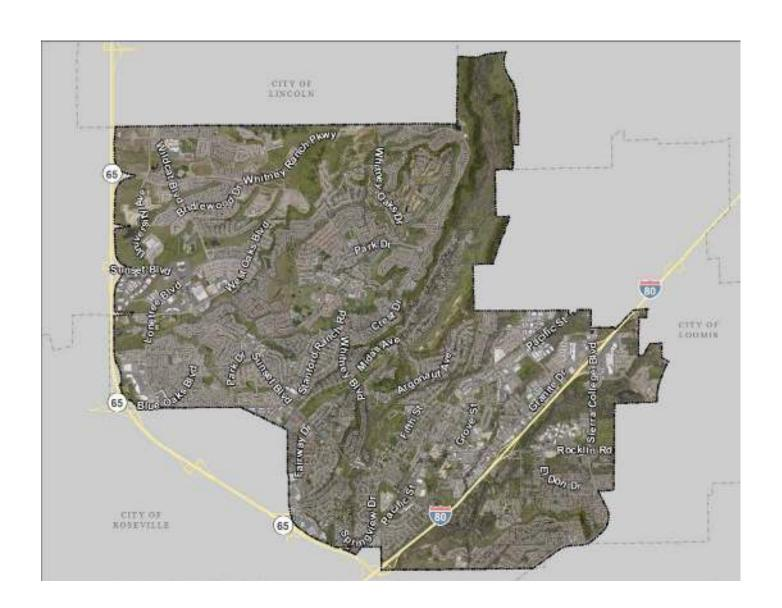
8 Submitting Author	ity	9 Grant Funding
Submitted by Position	Justin Nartker Director of Public Services	If Matching Grant Funds are Required, the % or \$ Match
Notes		

PROJECT TITLE	DEPARTMENT	CONSTRUCTION YEAR
Sunset Whitney Recreation Area	Parks and Recreation	FY 19-20
Improvements	Tarks and New Carlon	11.15.10



1 Project Name						2 Departme	ent	
Sunset Whitn	ney Recrea	tion Area	Improven	nents		Parl	ks and Recre	eation
3 Location								
4201 Midas Avenu	ıe							
4 Description								
Refurbish the path	nways and are	as to bring in	to compliance	e with ADA sta	andards in or	der to open th	e pathways to	the public.
5 Justification								
The work is necess		portion of th	e Sunset Whi	tney Recreati	on Area to th	e public for us	e as walking t	rails.
6 Schedule by Cost	Element							
Cost Element	Thru FY 17-18	Projected FY 18-19	FY 19-20	FY 20-21	FY 21-22	FY 22-23	FY 23-24	Project Total
Land	-	-	-	-	-	-	-	-
Planning / Design	-	-	-	-	ı	-	-	-
Construction	-	-	173,900	-	ı	-	-	173,900
Misc.	-	-	-	-	-	-	-	-
Contingency 15%	-	-	26,100	-	-	-	-	26,100
Total	-	-	200,000	-	-	-	-	200,000
7 Schedule by Fund								
Funding	Thru	Duciostad						Duoinet
Source	FY 17-18	Projected FY 18-19	FY 19-20	FY 20-21	FY 21-22	FY 22-23	FY 23-24	Project Total
304 - Capital Con.	-	-	200,000	-	-	-	_	200,000
So : Supreur Som	_	-	-	-	-	-	-	-
	-	-	-	-	-	-	-	-
	-	-	-	-	-	-	-	-
Total	-	-	200,000	-	-	-	-	200,000
8 Submitting Autho	rity					9 Grant Fur	nding	
Submitted by Position		ondell t City Manage	er				ng Grant Fund or \$ Match	ds are Required,
Notes								

PROJECT TITLE	DEPARTMENT	CONSTRUCTION YEAR
Traffic Signal ITS	Public Services	FY 18-19 and TBD



1 Project Name 2 Department Traffic Signal ITS Public Services

3 Location

Rocklin and adjacent agencies.

4 Description

Acquire a consultant through the RFP process to study Rocklin's gaps in transportation infrastructure, and identify technologies to enhance Rocklin's safety and drivability. Implement Master Plan by starting with Sierra College Blvd. to Granite Drive and Sunset Blvd. to Pacific Street.

5 Justification

As past and forecasted future performance of investments continue to influence project decisions, the ability for Rocklin to implement systems to collect data that can be used to generate measurable and comparable performance indicators will be critical. With an ITS Master Plan, Rocklin will have the ability to develop and evaluate mitigation measures for peak hour traffic congestion.

6 Schedule by Cost Element

Cost Element	Thru FY 17-18	Projected FY 18-19	FY 19-20	FY 20-21	FY 21-22	FY 22-23	FY 23-24	Project Total
Unfunded Contst	-	-	-	-	-	-	-	2,584,500
Wave Agreement	-	-	141,000	-	-	-	-	141,000
Construction	95,600	-	217,400	-	-	-	-	313,000
Planning / Design	-	32,600	-	-	-	-	-	32,600
Contingency 15%	-	-	32,600	-	-	-	-	32,600
Total	95,600	32,600	391,000	-	-	ı	-	3,103,700

Funding Source	Thru FY 17-18	Projected FY 18-19	FY 19-20	FY 20-21	FY 21-22	FY 22-23	FY 23-24	Project Total
235 - L & L 2	95,600	32,600	222,600	-	-	-	-	350,800
302 - Traffic Circ	-	-	100,000	1	-	-	ı	100,000
210 - Sales Tax	-	-	68,400	ı	1	ı	ı	68,400
Unfunded	-	-	_	-	_	-	_	2,584,500
Total	95,600	32,600	391,000	-	-	•	-	3,103,700

8 Submitting Author	ity	9 Grant Funding
Submitted by Position	Justin Nartker Director of Public Services	If Matching Grant Funds are Required, the % or \$ Match
Notes		

THIS PAGE LEFT INTENTIONALLY BLANK

TRAFFIC IMPACT FEE **AND** CAPITAL **IMPROVEMENT PROGRAM**

THIS PAGE LEFT INTENTIONALLY BLANK

RESOLUTION NO. 2011-125

RESOLUTION OF THE CITY COUNCIL OF THE CITY OF ROCKLIN

AMENDING THE CITYWIDE TRAFFIC IMPACT FEE

BASED ON DECREASED CONSTRUCTION COST

AND REDUCED CAPITAL PROJECTS LIST

FOR ALL DEVELOPMENT WITHIN THE CITY OF ROCKLIN

AMENDING RESOLUTION NO. 2007-126

The City Council of the City of Rocklin does resolve as follows:

Section 1. The City Council of the City of Rocklin finds as follows:

- A. Consistent with the Rocklin General Plan, new development in the City of Rocklin will occur, generating additional traffic throughout the City and contributing to the degradation of traffic levels of service. Street improvements necessary to maintain acceptable levels of service are identified in the Circulation Element of the General Plan, along with various methods of financing these improvements. On of these methods is the traffic impact fee, authorized by Article IV of Chapter 3.16 of the Rocklin Municipal Code.
- B. Section 3.16.210 requires the City Council, on an annual basis to review the traffic impact fee to determine whether the fee amounts are reasonably related to the impacts of development and whether the described street improvements are still needed.
- C. To carry out this responsibility, the City Council caused the preparation of a study of roadway improvement needs, improvement costs, and a traffic impact fee determination. This study sets forth the relationship between new development, the needed street improvements, and the estimated costs of these improvements. The study, entitled "City of Rocklin Traffic Impact Fees and Capital Improvement Program" (the "Fee Report"), dated July 12, 2004, was prepared by staff and DKS Associates, and is on file with the City of Rocklin.
- D. The purpose of the traffic impact fee is to finance street improvements to reduce the impacts caused by new development within the City. Impact fees collected pursuant to this resolution shall be used to finance only the street improvements described or identified within the Fee Report.
- E. The citywide Traffic Impact Fee and Capital Improvement Program Report (the "Fee Report") was most recently updated by DKS Associates and City staff by report dated May 23, 2007, approved by Resolution No. 2007-126. This update amended the language of Section 6 of the Fee Report and replaced Tables 3, 4 and 5 of the Fee Report with update tables showing citywide needs for traffic related capital improvements.

- F. Resolution 2007-126 calls for the City Manager, on or about July of each year, to review the estimated cost of the described street improvements, the continued need for those improvements, and the reasonable relationship between such need and the impacts of the various types of development pending or anticipated and for which the fee is charged. If the relationship between the need and the impacts of the various types of development pending or anticipated still exists, the City Manager shall recommend to the City Council that the fees be automatically adjusted annually based on the Caltrans Price Index for Selected California Construction Items as published on the Caltrans website.
- G. The City Council finds that the traffic impact fees are for the acquisition of right-of-way and installation of improvements for which an account has been established and funds appropriated, and that the City has adopted a proposed improvement schedule, included in the Fee Report.
- H. The facts and evidence presented establish that there is a reasonable relationship between the need for the described street improvements and the impacts of development for which a fee is charged, and between the amount of the fee and the costs of the improvements for which it will be used, as these reasonable relationships are described in more detail in the Fee Report.
- Section 2. Tables 3, 4, and 5 of the Fee Report, as most recently updated in 2007, are replaced and superseded by the new Tables 3, 4, and 5 attached to this resolution as Exhibits A, B, and C. The Citywide Traffic Impact Fee shall be adjusted downward based on new cost estimates for the projects contained in the updated Tables 3, 4, and 5.

Section 3. The Traffic Impact Fee shall be adjusted in accordance with the following table:

Land Use	Current Fee – Resolution 2007-126	Recommended Fee 13.6% Reduction
Single Family Residential (1 to 8 units/acre)	\$4,368.00/DUE	\$3,774.00/DUE
Multi-Family Residential (Over 8 units/acre)	\$2,752.00/DUE	\$2,378.00/DUE
Retail/Commercial Centers	\$6.988.00/sq.ft	\$6.038/sq.ft.
Office	\$7.643.00/ sq.ft.	\$6.604.00/sq.ft.
Industrial	\$3.931.00/sq.ft.	\$3.396.00/sq.ft.

Section 4. The fee imposed by the Resolution shall become effective on August 1, 2011 and shall apply to all building permits.

Page 2 of Resolution No. 2011-125

PASSED AND ADOPTED this 26th day of July, 2011, by the following vote:

AYES:

Ruslin, Yuill, Hill, Storey, Magnuson

NOES:

None

ABSENT:

None

ABSTAIN:

None

George Magnuson, Mayor

ATTEST:

Barbara Ivanusich, City Clerk

Barbar decompact

Page 3 of Resolution No. 2011-125

EXHIBIT A

Table 3								The state of the s		
Update City of	d Draft 2025 R. Rocklin CIP Us	Updated Draft 2025 Roadway Improvement Needs City of Rocklin CIP Update (July 2011)						-14 Page 70 Color - 11 14 16 16 16 16 16 16 16 16 16 16 16 16 16		
Project					E	Funding Sources		Cost/LF.	Cost/LF. [Reimb. Cost/]. F	Lenoth
Number	Street	From/To	Description of	Estimated Total Cost	Other Sources	50	Traffic Impact Fees	(Project)	(Reimbursed)	€
	························		The state of the s		Amount	Source		ner lane	ner lano	}
-	Whitney Ranch Pkwy.	Northbound SR 65 Ramp to east of Wildcat Blvd.	Construct 6-lane	3,083,809.00		Developers	\$ 495,485.00		A Land	
-		1 1 1 1 1 1 1 1 1 1 1 1 1 1 1 1 1 1 1 1			\$ 2,588,324,00			\$ 217	\$	2368
٩		East of Wideal Bivd. to Whitney Oaks Construct 4-lane Dr roadway	Construct 4-lane roadway	\$ 12,428,607.00	00 3 C7 C75 F1	Developers	\$ 666,172,00			
3	University Ave.	Sunset Boulevard/Atherton Road to	Construct 4-lane	T 037 817 00	11,702,433,00	-		\$ 244	E 58	12735
-		Ħ	roadway			Levelopers	193,761.00		***************************************	
	Street D. 1				\$ 6,244,056,00			\$ 220	90	9000
+	Dr.	West garkilytew University Ave. to Wildest Blvd. Dr.	Construct 2-lane roadway	\$ 750,000.00	\$ 750,000.00	Developers				
3	Wilder Dad	1	Company of the party of the party of					\$ 452		930
•	1,43	Contrain terminas to pincola City Limits	Construct 4-lane roadway	5,628,500.00	\$ 0.48 204 no	Developers	\$ 580,204.00			
9	West Oaks	is of two lane portion to	Countries A lune					5 248	51	5685
	Boulevard		extension	3,436,900.00		Developers	\$ 367,115.00			
•	T dear Trace		The state of the s		1			\$ 232	20	3700
	Boulevard		Widen to 4 lanes	\$ 1,081,532.00	\$ 266,000.00	Developer	\$ 815,532.00	900		
••	Sunset Boulevaro	Sunset Boulevard Northbound SR 65 Ramp to West. Stanford Ranch Road	Widen to 6 lanes	\$ 898,540.00			\$ 898,540,00	chy.	ST	
٥		Control of the Party of the Par						\$ 243	243	1650
`		OMINIONA NABICII NOBIA DO PRELIDE STICCE WIDER to 6 IRRES Including UPRR Bridge	widen to 6 lanes including UPRR bridge	\$ 4,177,406.00	1	W 9 3 4 4 4 4 4 4 4 4 4 4 4 4 4 4 4 4 4 4	\$ 4,177,406.00			
01	Pacific Street	Southwest of Sunset Boulevard to northeast of Sunset Boulevard	Widen to 6 lanes	\$ 238,316.00 \$			\$ 238,316.00	107	\$22	90
p=14 p=4		Sierra Meadows Dr. to Loomis Town	Widen to 4 lanes	\$ 5,251,927.00	\$ 52,684.00	Developers	\$ 5,199,243.00		387	8
		Variable Contract of the Contr						\$ 533	\$ 528	4926
		Acy. I chow = rroject has been complete	<u> </u>		7,844					
				_	_	***				900

Table 3								Territolic Communication		
Update City of	d Draft 2025 Ro Rocklin CIP Ug	Updated Draft 2025 Roadway Improvement Needs City of Rocklin CIP Update (July 2011)						<u> </u>		
Project		1	Description of		R	Funding Sources		Cost/1.F	Cost/1.F Reimh Cost/f F	
Number	Succe	from/To	Improvements	Estimated Total Cost	Other Sources	æs	Traffic Impact Fees	1	(Reimburged)	(a)
1,1					Amount	Source		ivi	ליגאוווזמיו פכוד ל	3
7		Loomis Town Limits to east of Sierra College Boulevard	Widen to 4 lanes	\$ 372,266,00	.		\$ 372,266.00	per sanc	per iane	
13		West of Sierra College Boulevard to I. Widen to 6 80 Eastbound Ramps lanes(add 2	Widen to 6 lanes(add 2 lanes)	\$ 1,534,000,00 \$			\$ 1,534,000.00	\$ 145	145	1280
14		1-80 Westbound Ramps to west of Granite Drive	Widen to 6 lancs	\$ 236,875.00 \$	ę.		\$ 236,875.00	5 185	\$ 185	4145
15	10 10 10 10 10 10 10 10 10 10 10 10 10 1		Carlotte Sales Colonia	\$ 1,641,600.00 \$	1		\$ 1,641,600.00	\$ 237	287	300
91	Valley Vicw Parkway	to 300' West of Sterra relevand	Construct 4-lane roadway	\$ 9,575,210.00		Developers	\$ 583,063.00	55	\$ 311	2640
17		300 West of Sierra College Boulevard Construct 4-lane to Sierra College Boulevard roadway	Construct 4-lane roadway	\$ 624,822.00	\$ 8,992,147.00		\$ 42,872.00	283 8	88	4500
18	Sierra College Boulevard	Nightwatch Dr. to Aguilar Trib.	Widen to 5 lanes	\$ 2,483,850.00	\$ 581,950,00	SPRTA		5 521	1.2	300
61		Aguilar trib. to I-80	Widen to 6 lanes	\$ 4,967,700.00	\$ 2,483,850.00	Regional Fees	\$ 1,776,975.00	\$ 222		9600
20		I-80 to south of Taylor Road	Widen to 6 lanes	\$ 3,565,550.00	\$ 3,190,725.00	Regional / Developer SPRTA		\$ 272	.6	4560
21		Adjacent to Clover Valley	Widen to 4 lanes	\$ 8 648 670 00	00 017 677 8 4	Regional / Developer		609		1750
					4,549,070,00	Regional Developer	1	4		
		Key: Green = Proposed Project to be deleted	leted							200

Table 3 Updated City of F	l Draft 2025 Ro Rocklin CIP Up	Table 3 Updated Draft 2025 Roadway Improvement Needs City of Rocklin CIP Update (July 2011)						
Project			Description of			這	Funding Sources	
Number	Street	From/To	Description of	Estimated Total Cost	Cost	Other Sources	ses	Traffic Impact Fees
			unproventants			Amount	Source	
22	Dominguez Rd.	Granite Drive to Sierra College Boulevard	2-lane extension with bridge over I-	\$ 11,920,000.00	00.00	7,000,000.00	RDA 3mil/Dev.	\$ 4,920,000.00
			80					
23	Monument Springs	China Garden Rd to Greenbrae Rd extension	2-lane extension and 2-lane bridge	\$ 2,147,226.00	.6.00	2,147,226.00	Developer	÷9
24	Greenbrae Road	Current terminus to Monument Springs Dr extension	2-lane extension	\$ 109,553.00	3.00 \$	109,553.00	Developer	643
25	Agnilar Road	At Aguilar Tributary	Abandon roadway	\$ 25,000.00	0.00	25,000.00	Developer	69
56	Civic Center Dr.	Civic Center Dr. Pacific st. to Rocklin Rd.(Excluding Winding Ln)	Construct 2-lane roadway incl RW cost	\$ 2,472,163.00	3.00			\$ 2,472,163.00
27	Ruhkala Rd.Extension	Winding Ln to Civic Center Dr.	Construct 2-lane roadway incl RW cost	\$ 733,915.00	5.00 \$	733,915.00	RDA	69
28	Midas Ave.	Pacific St. to Third St.	Construct 2-lane grade separation of UPRR tracks incl RW	\$ 5,659,000.00	0.00	4,237,500.00	Caltrans Grade Separation / RDA	\$ 1,412,500.00
29								\$ 29,224,088.00
30	Adminstration of	Adminstration of Traffic Fees and CIP @ 15%						\$ 4,383,613.20
			Total S	\$ 100,721,754.00	4.00 \$	71,497,666.00		\$ 33,607,701

EXHIBIT B

Table 4								
Updated L)raft 2025 Interse	Updated Draft 2025 Intersection Improvement Needs	nt Needs					
City of Ro	City of Rocklin CIP Update	odate (July 2011)						T-0X-00-16
Dmisot		Intersection		7 - 1 - 1 - 1 - 1 - 1 - 1 - 1 - 1 - 1 -		Funding Sources	ces	
Number	<i>Z</i> ,	EastWest	Description of Improvements	Countries 10th	Other Sources	ources	City	City Traffic Impact
		Roadway		1600	Amount	Source		Fees
-	Sunset Boulevard	West Oaks Boulevard	Change southound inside thru to thru/left \$ (split phase)	\$ 13,200.00	ь		69	13,200.00
2	Park Drive	Stanford Ranch Road	Add 2nd easthound left Add 3rd easthound thru/night	\$ 25,300.00	4		643	25,300.00
3	Stanford Ranch	Sunset Boulevard	Stanford Ranch Sunset Boulevard Add 2nd northbound left	\$ 60,000.00	55		69	00'000'09
	Road		Add 3rd westbound thru (part of roadway widening #12) Add 2rd westbound left Add 3rd eastbound thru (part of roadway widening #12) Add 2nd southbound left	•			•	
4	Stanford Ranch Road	NB SR. 65 Ramps	Add free southbound right Add 2nd northbound left	, 60	, &s	Hwy 65 JPA	SS SS	
v	Pacific Street	Sunset Boulevard	Sunset Boulevard Add 3rd northbound left Add 3rd southbound thru (part of roadway widening #11) Add free westbound right	\$ 163,300.00	89		60	163,300.00
٥	Sienn College Boulevard	k	section (part of roadway (7 and roadway widening	· 59	s		\$0	
7	Midas Av.	Fifth St.& Argonaut Av.	Traffic signals	\$ 375,000.00			\$375,000	00
œ	8 to 10 undefined	fined locations	Traffic signals	\$ 1,500,000.00	· •9		يم م	1,500,000.00
6	6 to 8 sets of inte	fintersections	Signal interconnect systems	\$ 400,000.00	· ·		65	400,000.00
10							643	2,536,800.00
11	Adminstration of	Adminstration of Traffic Fees and CIP @ 15%	лР @ 15%				643	380,520.00
			TOTAL=	\$ 2,536,800.00	, &a		69	2,917,320.00

07.19/2611

ľ		٠
٩	W	,
r		
Ľ		
þ	ø	B
ď	Y	
c		
C	Ξ	ï
	Ι	
C		i
ř	4	Ę
3		1
-		1

Updated	d Draft 1025 latere	Updated Draft 1825 Interchange Improvement Needs	sp				
ClyoC	City of Racidin CIP Update	e					
	, in	Interchange				Funding Sources	
Project Number	2	7	Description of Improvements	Estimated Total Cost	Other Sources	ures	City Traffic Impact Fees
	Roadway	Edeb West Madway			Amount	Source	
-	SR 65	Sunset Benlevard	Construct interchange	\$ 16,500,000.00		16,500,000.00 Highway 65 JPA	0
22	SR 65	Whiney Boulevard	Construct interchange	\$ 13,000,000.00	S 11,860,000.00 Developer	Developer	\$1,200,000
•	Stern College Bordevard	Ariao	Reconstruction Insurchange	\$ 27,798,000.00 \$	\$ 19,185,000.00	Caltrans/ STIP	\$ 8,613,000,00
4	Rocklin Rosd	I-80 / Rocklin Road interchanga		30,000,000,00	30,606,006.06 \$10,000,600	SPRTA/SB 125 split	\$ 20,000,000.00
۰							\$ 29,813,000.00
9	Adminstration of 1	Adminstration of Traffic Pees and CIP @ 15%	%				\$ 4,471,950,00
			TOTAL- S	5 67,298,808.00 \$	\$ 57,485,040.08		5 34,214,950.00

COST SUMMARY

					Funding Sources		
		- F	Estimated Total Cost	Other	Other Sources	City Traffic	W
				Arrount	Source	Impact Fees	Admis, Pees
Streets	Table I:	to 1	100,721,754 \$	\$ 71,497,666	See Tables	\$ 29,224,068	
Intersections:	Table 2:	**	2,536,800		See Tables	\$ 2,536,800	2
interchanges:	Table 3:	\$	87,298,000 S	\$ 57,485,000	See Tables	\$ 29,813,000 \$	4
	Total **	s	190,556,554	\$ 128,982,666		5 61,573,888	S
					TOTAL TRA	FFIC FEE ==	TOTAL TRAFFIC FEE = \$ 70,809,971

NOTE: [Taul Enfanted Cost - Fracing from all sources] = Traffic Impact Fee plus 15% Admin Cost NOTE: COST REVISED - SPS

Key: Yellow - Project has been completed

CAPITAL PURCHASES

THIS PAGE LEFT INTENTIONALLY BLANK

FY 19-20 Capital Fleet

Capital Fleet	Div/Obj	Unit#	New Asset Justification	Year Acquired	Mileage or Hours	Vehicle Cost	Upfit / Equipment	100	201	Fund Dist	tribution 232	235	500	Total Cost
New Fleet Asset														
Gator/Field Maintenance Equipment	713-7040	New	Gator / Drag Equipment for Field Prep	N/A	N/A	15,600	6,200	10,900			10,900			21,800
Crafco Patcher Hot Mastic-Sealant Melter	822-7040	New	More Cost Effective than Renting	N/A	N/A	53,400	1,600		27,500	27,500				55,000
1 Ton Truck with Utility Bed	820-7040	New	Requested New Landscape Irrigation Tech	N/A	N/A	38,800	3,500			14,100	14,100	14,100		42,300
Total New Fleet Assets						107,800	11,300	10,900	27,500	41,600	25,000	14,100	-	119,100

Capital Fleet	Div/Obj	Unit#	Asset Being Replaced	Year	Mileage	Vehicle	Upfit /			Fund Dis	tribution			Total
Capital Fleet	Div/Obj	Oilit#	Asset being Replaced	Acquired	or Hours	Cost	Equipment	100	201	210	232	235	500	Cost
New Fleet Replacement Asset														
Chevy Tahoe	402-7040	5107	Marked Patrol - Crown Victoria	2010	107,009	40,000	43,000	72,600					10,400	83,000
Chevy Tahoe	402-7040	5113	Marked Patrol - Crown Victoria	2011	108,091	40,000	43,000	69,200					13,800	83,000
International Dump Truck	822-7040	4616	International Dump Truck	1994	83,284	100,000	1,500		21,875	21,875	21,875	21,875	14,000	101,500
Sterling Vactor Truck	822-7040	4702	Sterling Vactor Truck	2008	47,263	400,000	1,500		54,090	54,090	72,120	180,300	40,900	401,500
Ford F-350 Utility	713-7040	6406	Ford F-350 Utility	2001	97,697	35,000	9,000	16,950			16,950		10,100	44,000
Chevy Traverse	822-7040	1292	Chevrolet Trailblazer	2007	144,677	34,000	3,000		6,825	6,825	6,825	6,825	9,700	37,000
Small Tools	825-6540	N/A	Small Tools				20,000						20,000	20,000
Total Fleet Replacement Assets		·				649,000	121,000	158,750	82,790	82,790	117,770	209,000	118,900	770,000

Upfit Cost for Marked Patrol Units	
Lights and Siren	6,500
Cage and Prisoner Seat	2,500
In-Car Camera System	7,500
Radar System (Reused on Replacements)	5,000
Police Radio	8,000
Installation	5,500
Other = Mobile Computer, Ballistic Door Panels, Universal Firearm Locks, etc.	8,000
Total	43,000

	Vehicle Cost	Upfit / Equipment	100	201	Fund Dis 210	tribution 232	235	500	Total Cost
Total 6540	-	20,000	-	1	1	-	-	20,000	20,000
Total 7040	756,800	112,300	169,650	110,290	124,390	142,770	223,100	98,900	869,100
Total Cost	756,800	132,300	169,650	110,290	124,390	142,770	223,100	118,900	889,100

Fleet Equipment

Fleet	Div.	2019-2020	2020-2021	2021-2022	2022-2023	2023-2024	Unfunded	Total
Heet	DIV.	Budget	Budget	Budget	Budget	Budget	Omanaea	Total
1 Ton Dually with Utility Bed	820	42,300						42,300
1 Ton Pickup Replacement	822/825		75,000					75,000
Back-Up Battalion Chief Suburban	503					145,800		145,800
Chevy Traverse	822	37,000						37,000
Code Enforcement Vehicle Replacements	609					76,000		76,000
Crafco Patcher Hot Mastic / Sealant Melter	822	55,000						55,000
Custodial Van Replacement	821		31,500					31,500
Dump Truck	822	101,500						101,500
Front Loader Replacement	822			177,000				177,000
Gator with Field Maintenance Equipment	713	21,800						21,800
Inspector Vehicle Replacement	826/605		94,500					94,500
Irrigation Tech Truck Replacement	713/820				84,600	42,300		126,900
Landscape Pickup Truck Replacement	820			37,500				37,500
Marked Patrol Unit Replacement	402	166,000	498,000	498,000	498,000	498,000		2,158,000
Parks Maintenance Worker Truck	713	44,000				44,000		88,000
Parks Supervisor Truck Replacement	825		31,500					31,500
PD Support Vehicle Replacement	401		31,500					31,500
Pierce Tiller Truck Replacement	503		1,600,000					1,600,000
Public Services Supervisor Trucks	821/824				75,000	37,500		112,500
Type III Fire Engine Replacement	503		429,000	429,000	429,000			1,287,000
Vactor Truck	822	401,500						401,500
Volunteer Vehicle Replacements	404		37,500			37,500		75,000
								-
Small Tools	825	20,000	20,000	20,000	20,000	20,000	_	100,000

Total Equipment 889,100 2,848,500 1,161,500 1,106,600 901,100 - 6,906,800

1 Eq	uipm	ent Name					2 Form	of Acquisition	
1	Ton	Dually with Utility	Bed				X	Purchase Rental	
3 Ju	stifica	ation							
Ne	ew Irr	igation Tech Position.							
4 Pu	ırpos	e			5	Cost			
		Scheduled Replacement			Unit	s / Quantity	1	Cost Per Unit	Total Cost
		Replace Obsolete/Outdate	ed Equipment				ırchase Price	38,800	38,800
		Reduce Staff Time / Increa	se Efficiency			Annual	Rental Costs	-	-
	Х	Expand Service or New Op	eration			Up-Fit	/ Equipment	3,500	3,500
		Increase Safety					Misc.	-	-
		Meet Required Regulation	S			L	ess Discount	-	-
		Rental Option Available				Less 7	Γrade In, Etc.		-
		Estimated Useful Life	10 yrs			To	otal Net Cost	42,300	42,300
6 Di	sposi	tion of Replacement			7	Estimated L	Jse		
D -	1 . 1 .	. Haralia Othara Arasa				۸۰	# -£\/	Vaala Day Vaay	
		e Use by Other Agency ade In/Sale Value					_	Veeks Per Year ours Per Week	52
		ted Sale Value				_		lonths Per Year	<u> </u>
L	Stiilia	ted Sale Value		•		ii Seasoiiai,	Appx. # Of IV	ionthis Per Tear	
8 Sc	hedu	le by Fund							
		Funding Source	FY 19-20	FY 2	0-21	FY 21-22	FY 22-23	FY 23-24	Total
2	210	Sales Tax	14,100						14,100
2	232	CFD #5	14,100						14,100
2	235	L & L 2	14,100						14,100
									-
	otal		42.200						- 42 200
	Olai		42,300			-	-	-	42,300
9 Eq	uipm	ent Replacing							
(Qty	Equipment			Make/	Model	Yr/Age	Cor	mment
10 Su	ıbmit	ting Authority					11 Grant	Funding	
	Sub	mitted by Justin Nartke Position Director of Po	r ublic Services					ning Grant Funds 6 or \$ Match	•

1	Equipn	nent Name					2 Form	of Acquisition				
-		Pickup Replaceme	nt				X	Purchase Rental				
3	Justific	ation										
	-	ement of Units 4405 and 44 nd Unit 4415 is 14 years old	_		_	service histo	ry. Unit 4405	is 17 years old a	and had 102,386			
4	Purpos	е			5	Cost						
Ì	Х	Scheduled Replacement Replace Obsolete/Outdate	ed Fauinment		Unit	s / Quantity	2 Irchase Price	Cost Per Unit	Total Cost 72,000			
		Reduce Staff Time / Increa				Annual	Rental Costs		-			
		Expand Service or New Op	eration			Up-Fit	/ Equipment	1,500	3,000			
		Increase Safety					Misc. ess Discount	-	-			
		Meet Required Regulation Rental Option Available	S				rade In, Etc.	-	-			
		Estimated Useful Life					tal Net Cost	37,500	75,000			
6	Disnosi				7	Estimated I	Ico					
	6 Disposition of Replacement 7 Estimated Use Possible Use by Other Agency Average # of Weeks Per Year 50 Estimated Trade In Value Average # of Days or Hours Per Week 5 Estimated Sale Value 2,500 If Seasonal, Appx. # of Months Per Year											
8	Schedu	le by Fund										
		Funding Source	FY 19-20	FY	20-21	FY 21-22	FY 22-23	FY 23-24	Total			
	TBD	To Be Determined			75,000				75,000			
									-			
									-			
									-			
	Total		-		75,000	-	-	-	75,000			
9	Equipm	nent Replacing										
	Qty	Equipment			Make/N	/lodel	Yr/Age	Cor	mment			
	1	4405 - Ford F-350			200		17	Will be sold a	t auction			
	1	4415 - Ford F-350			200	5	14	Will be sold a	t auction			
10	Submit	ting Authority					11 Grant	Funding				
	Suk	omitted by Justin Nartke Position Director of P	er ublic Services					ning Grant Funds	s are Required,			

Equipm	ent Name					2 Form	of Acquisition	
Back-	Up Battalion Chief	Suburban I	Repla	icemei	nt	X	Purchase Rental	
Justifica	ation							
-	ement of the back-up batt on Chief is in for service. T					-		ary unit for the
Purpos	e			5	Cost			
х	Scheduled Replacement			Unit	s / Quantity	2	Cost Per Unit	Total Cost
	Replace Obsolete/Outdat	ed Equipment				ırchase Price	42,900	85,800
	Reduce Staff Time / Incre				Annual	Rental Costs	-	
	Expand Service or New O	peration			Up-Fit	/ Equipment	30,000	60,000
	Increase Safety					Misc.	-	
	Meet Required Regulatio	ns			L	ess Discount.	-	
	Rental Option Available				Less	Trade In, Etc.		
	Estimated Useful Life	<u> </u>	_		To	otal Net Cost	72,900	145,800
Disposi	tion of Replacement			7	Estimated U	Jse		
Dossible	e Use by Other Agency				Λ	versae # of \	Weeks Per Year	50
	ted Trade In Value		_			_	ours Per Week	5
	ted Sale Value	2,500	=		_		Months Per Year	
Schedu	le by Fund	· ·	_				_	
	Funding Source	FY 19-20	FY	20-21	FY 21-22	FY 22-23	FY 23-24	Total
TBD	To Be Determined						145,800	145,800
							2.12/222	
Total		-		-	-	-	145,800	145,800
Equipm	ent Replacing							
Qty	Equipmen			Make/N	Model	Yr/Age	Com	ment
1	2344 - Chevrolet Subur			200		12	Will be sold at	
	ting Authority					11 Grant	Funding	
Sub	mitted by Justin Nartk Position Director of I	er Public Services					hing Grant Funds 6 or \$ Match	are Required,

Equipm	nent Name					2 Form	of Acquisition	
Chev	y Traverse					X	Purchase Rental	
Justific	ation							
underc	it was originally purchased over vehicle, the unit was i et recommends replaceme	replaced and u			-		_	
Purpos	e			5	Cost			
Х	Scheduled Replacement			Unit	s / Quantity	1	Cost Per Unit	Total Cost
	Replace Obsolete/Outdate	ed Equipment			Pu	ırchase Price	34,000	34,000
	Reduce Staff Time / Increa				Annual	Rental Costs	-	
	Expand Service or New Op	eration			Up-Fit	/ Equipment	3,000	3,000
	Increase Safety					Misc.	-	
	Meet Required Regulation	ıs			L	ess Discount.	-	
	Rental Option Available				Less	Trade In, Etc.	-	
	Estimated Useful Life	15 yrs			To	otal Net Cost	37,000	37,000
Disposi	ition of Replacement			7	Estimated l	Jse		
Possible	e Use by Other Agency				А	verage # of V	Veeks Per Year	50
	ated Trade In Value					_	ours Per Week	5
Estima	ated Sale Value	1,500			_	· -	_ Ionths Per Year	
Schedu	ile by Fund							
	Funding Source	FY 19-20	FY 2	0-21	FY 21-22	FY 22-23	FY 23-24	Total
201	Gas Taxes	6,825						6,825
210	Sales Tax	6,825						6,825
232	CFD #5	6,825						6,82
235	L&L2	6,825						6,825
500	Vehicle Fleet	9,700						9,700
Total		37,000		-	-	-	-	37,000
Equipm	nent Replacing							
Qty	Equipment		Γ	/lake	Model	Yr/Age	Con	nment
1	Trailblazer			Ch	evy	12	Will be sold at	auction
Cula va **	ting Authority					11 Cross	Funding	
	ting Authority omitted by Justin Nartke	ar				11 Grant		
Juk	-	ublic Services					ning Grant Funds 6 or \$ Match	

1	Caulina	aont Nama			2 Form of Acquisition							
1	Equipn	nent Name					•					
	Code	Enforcement Vehic	le Replacei	ment	is		<u> </u>	Purchase Rental				
3	Justific	ation										
	and Un	ement of Units 1102 and 42 it 4203 is a Ford Ranger. It noval of abandoned shoppi	is recommend	ed to r	eplace b	oth of these	with a 1/2 to	on pickup with a				
4	Purpos	e			5	Cost						
Ì	X Scheduled Replacement				Unit	s / Quantity	2	Cost Per Unit	Total Cost			
		Replace Obsolete/Outdate	ad Fauinment				ırchase Price	36,500	73,000			
		Reduce Staff Time / Increa				_	Rental Costs	-	-			
		Expand Service or New Op	-				/ Equipment	1,500	3,000			
		Increase Safety	crution				Misc.		-			
		Meet Required Regulation	s			L	ess Discount	_	_			
		Rental Option Available	-			Less 1	Trade In, Etc.		_			
	Estimated Useful Life					otal Net Cost	38,000	76,000				
6	Disposi	tion of Replacement			7	7 Estimated Use						
	Possible	e Use by Other Agency			Average # of Weeks Per Year 50							
	Est. Tr	ade In/Sale Value			Average # of Days or Hours Per Week 5							
	Estima	ted Sale Value	2,000		If Seasonal, Appx. # of Months Per Year							
8	Schedu	le by Fund										
		Funding Source	FY 19-20	FY	20-21	FY 21-22	FY 22-23	FY 23-24	Total			
	TBD	To Be Determined						76,000	76,000			
									-			
									-			
									-			
	Total				_	_	_	76,000	76,000			
								70,000	70,000			
9	Equipn	nent Replacing										
	Qty	Equipment			Make/N	/lodel	Yr/Age	Cor	mment			
	1 1102 - Ford Taurus Sedan				200	1	18	Will be sold a	t auction			
	1	4203 - Ford Ranger			200	1	18	Will be sold a	t auction			
10	Submit	ting Authority					11 Grant	Funding				
		omitted by Justin Nartke	er									
	341	•	ublic Services				If Matching Grant Funds are Required, the % or \$ Match					

1	Equipm	nent Name		2 Form	of Acquisition					
	Crafc	o Patcher Hot Mast	ic / Sealant	Me	lter		X	Purchase Rental		
3	Justific	ation								
	-	ace the need of rental equi Over the life of the machi	•	-					_	
4	Purpos	e			5	Cost				
	Scheduled Replacement				Unit	s / Quantity	1	Cost Per Unit	Total Cost	
		Replace Obsolete/Outdate	ed Equipment			Pu	ırchase Price	53,400	53,400	
	Х	Reduce Staff Time / Increa	se Efficiency			Annual	Rental Costs	-	-	
	Х	Expand Service or New Op	eration			Up-Fit	/ Equipment	1,600	1,600	
		Increase Safety					Misc		-	
		Meet Required Regulation	S				ess Discount		-	
	X	Rental Option Available					Trade In, Etc		-	
		Estimated Useful Life	15			To	otal Net Cost	55,000	55,000	
6	Disposi	tion of Replacement			7	Estimated U	Jse			
	Dossible	a Lica by Other Agency			Average # of Weeks Per Year 16					
		e Use by Other Agency ade In/Sale Value			Average # of Days or Hours Per Week 5					
		ted Sale Value			If Seasonal, Appx. # of Months Per Year					
		tea baile value					, , , , , , , , , , , , , , , , , , , ,	······································	-	
8	Schedu	le by Fund								
		Funding Source	FY 19-20	FY 2	0-21	FY 21-22	FY 22-23	FY 23-24	Total	
	201	Gas Taxes	27,500						27,500	
	210	Sales Tax	27,500						27,500	
									-	
									-	
	Tatal		55.000						-	
	Total		55,000		-	-	-	-	55,000	
9	Equipm	nent Replacing								
	Qty	Equipment			Make/	'Model	Yr/Age	Cor	mment	
	٦٠/	• •			•					
10	Submit	ting Authority					11 Gran	t Funding		
		omitted by Justin Nartke	er ublic Services				If Matc	hing Grant Fund: % or \$ Match		

1	Equipm	nent Name	2 Form of Acquisition						
	Custo	odial Van Replacem	ent			X	Purchase Rental		
3	Justific	ation							
	longer	rrently has 94,998 miles an needed for the custodians nption and still meet the no	. Fleet recomm	ends replacir	_			_	
4	Purpos	e		5	Cost				
	х	Scheduled Replacement		Ur	nits / Quantity	1	Cost Per Unit	Total Cost	
		Replace Obsolete/Outdate	ed Equipment		Pi	urchase Price	30,000	30,000	
		Reduce Staff Time / Increa	ase Efficiency		Annual	Rental Costs	-	-	
		Expand Service or New Op	peration		Up-Fit	/ Equipment	1,500	1,500	
		Increase Safety				Misc.	-	-	
		Meet Required Regulation	ns		l	ess Discount	-	-	
		Rental Option Available			Less	Trade In, Etc.		-	
		Estimated Useful Life			To	otal Net Cost	31,500	31,500	
6	Disposi	tion of Replacement		7	Estimated	Use			
	Possible	e Use by Other Agency			Δ	verage # of \	Weeks Per Year	50	
		ade In/Sale Value				of Days or Hours Per Week		5	
		ted Sale Value	1,500		_	-	Appx. # of Months Per Year		
0	Cabadu	la hu Fund	· · · · · · · · · · · · · · · · · · ·						
•	Scriedu	le by Fund							
		Funding Source	FY 19-20	FY 20-21	FY 21-22	FY 22-23	FY 23-24	Total	
	TBD	To Be Determined		31,50	0			31,500	
								-	
								-	
								-	
	Total			31,50	n	_		31,500	
	iotai		-	31,300	-		-	31,300	
9	Equipm	nent Replacing							
	Qty	Equipment		Make	/Model	Yr/Age	Cor	mment	
	1 7498 - Ford E-350 Cargo Van			20	000	19	Will be sold a	t auction	
10	Submit	ting Authority				11 Grant	Funding		
		omitted by Justin Nartk	er				hing Grant Funds	s are Required,	
		Position Director of P	ublic Services			the % or \$ Match			

Equipm	nent Name					2 Form	of Acquisition	
Dum	o Truck	<u>x</u>	Purchase Rental					
Justifica								
	mp truck was purchased in					•		•
-	ant. The current dump true	_				and must be	replaced to legall	y be operated.
	gh not regularly used, it is r	necessary for e	merge					
Purpos	e			5	Cost			
х	Scheduled Replacement			Unit	s / Quantity	1	Cost Per Unit	Total Cost
Х	Replace Obsolete/Outdate	ed Equipment			Pu	ırchase Price	100,000	100,000
	Reduce Staff Time / Increa	se Efficiency			Annual	Rental Costs	-	-
	Expand Service or New Op	eration			Up-Fit	/ Equipment	1,500	1,500
	Increase Safety					Misc		-
	Meet Required Regulation	S			L	ess Discount.	: -	-
	Rental Option Available				Less	Trade In, Etc.	-	-
	Estimated Useful Life	20 yrs			To	otal Net Cost	101,500	101,500
Disposi	tion of Replacement			7	Estimated l	Jse		
Dossible	e Use by Other Agency				Δ	verage # of \	Weeks Per Year	15
	ade In/Sale Value				Average # of Days or Hours Per Week 2			
	ted Sale Value			If Seasonal, Appx. # of Months Per Year				
Latima	ted Sale Value				ii Scasoriai,	, лррх. 11 от 11		
Schedu	le by Fund							
	Funding Source	FY 19-20	FY 2	0-21	FY 21-22	FY 22-23	FY 23-24	Total
201	Gas Taxes	21,875						21,875
210	Sales Tax	21,875						21,875
232	CFD #5	21,875						21,875
235	L&L2	21,875						21,875
500	Vehicle Fleet	14,000						14,000
Total		101,500		-	-	-	-	101,500
Equipm	nent Replacing							
Qty	Equipment			Make/	Model	Yr/Age	Con	nment
1	,,,			Intern	ational	25 yrs	Will be sold	
	ting Authority					11 Grant	t Funding	
Sub	omitted by Justin Nartke Position Director of P	If Matching Grant Funds are Required, the % or \$ Match						

1	Equipm	nent Name					2 Form	of Acquisition			
	Front	Loader Replaceme	nt				<u> </u>	Purchase Rental			
3	Justific	ation									
Unit currently has 3,734 hours and is 20 years old. Emission requirements require replacement of the unit by January 1, 2023 so replacement is recommended in FY 21/22.											
4	Purpos	e			5	Cost					
	X	Scheduled Replacement			Unit	s / Quantity	1	Cost Per Unit	Total Cost		
		Replace Obsolete/Outdate	d Equipment				ırchase Price	177,000	177,000		
		Reduce Staff Time / Increa				Annual	Rental Costs	-	-		
		Expand Service or New Op	eration			Up-Fit	/ Equipment	-	-		
		Increase Safety					Misc.	-	-		
	Х	Meet Required Regulation	S			L	ess Discount	-	-		
	Rental Option Available					Less 1	Γrade In, Etc.	-	-		
	Estimated Useful Life					Total Net Cost 177,000					
6	Disposi	tion of Replacement			7 Estimated Use						
	Possible Use by Other Agency Est. Trade In/Sale Value Estimated Sale Value 1,500				Average # of Weeks Per Year Average # of Days or Hours Per Week If Seasonal, Appx. # of Months Per Year						
8	Schedu	le by Fund									
		Funding Source	FY 19-20	FY	20-21	FY 21-22	FY 22-23	FY 23-24	Total		
	TBD	To Be Determined				177,000			177,000		
									-		
									-		
									-		
	Total		-		-	177,000	-	-	177,000		
۵	Fauing	nent Replacing									
	Equipii										
					Make/N		Yr/Age		mment		
	1	4835 - Komatsu WA180-	·3L Loader		199	9	20	Will be sold a	t auction		
4.0											
10		ting Authority					11 Grant	Funding			
	Sub	omitted by Justin Nartke	er				If Match	ing Grant Fund	s are Required		

Position Director of Public Services

If Matching Grant Funds are Required, the % or \$ Match _____

1 Eq	Equipment Name							2 Form of Acquisition			
G	Gator with Field Maintenance Equipment							Purchase Rental			
3 Ju	stifica	ation									
Th	nis equ	uipment will be used for fie	eld prep and m	ainter	nance a	as requested	by sports lea	gues and field re	entals.		
4 Pu	Purpose					Cost					
	Scheduled Replacement Replace Obsolete/Outdated Equipment Reduce Staff Time / Increase Efficiency X Expand Service or New Operation Increase Safety Meet Required Regulations Rental Option Available				Unit	Annual Up-Fit L	turchase Price Rental Costs / Equipment Misc. ess Discount Frade In, Etc.	6,200 - -	Total Cost 15,600 - 6,200		
		Estimated Useful Life				To	otal Net Cost	21,800	21,800		
6 Di	sposi	tion of Replacement			7	Estimated L	Jse				
E:	st. Tra stima	e Use by Other Agency ade In/Sale Value ted Sale Value			Average # of Weeks Per Year Average # of Days or Hours Per Week If Seasonal, Appx. # of Months Per Year						
8 30	iieuu	ie by ruiiu									
		Funding Source	FY 19-20	FY 2	0-21	FY 21-22	FY 22-23	FY 23-24	Total		
	100 232	General Fund CFD #5	10,900 10,900						10,900 10,900 - -		
T	otal		21,800		-	-	-	-	21,800		
9 Eq	quipm	ent Replacing									
(Qty	Equipment		ı	Make/	Model	Yr/Age	Cor	mment		
10 Su	ıbmit	ting Authority					11 Grant	Funding			
	Submitted by Karen Garner Position Director of Parks and Recreation							ning Grant Funds	-		

Equipm	nent Name					2 Form	of Acquisition		
Inspe	ctor Vehicle Replac	ement				<u>x</u>	Purchase Rental		
Justifica	ation								
old and	ement of Units 4202 and 4 parts are becoming obsol o needs to be repainted w	ete and harder	to sou	ırce. Uni	it 1210 curre	ently has 118	,577 miles and is	· ·	
Purpose					Cost				
х	Scheduled Replacement			Unit	s / Quantity	3	Cost Per Unit	Total Cost	
	Replace Obsolete/Outdat	ed Equipment				ırchase Price		90,000	
	Reduce Staff Time / Incre					Rental Costs	•	-	
	Expand Service or New O	•			Up-Fit	/ Equipment	1,500	4,500	
	Increase Safety					Misc.	-	-	
	Meet Required Regulation	าร			L	ess Discount.	-	-	
	Rental Option Available				Less -	Trade In, Etc.		-	
	Estimated Useful Life				To	otal Net Cost	31,500	94,500	
Dianasi	tion of Replacement		_	7	Estimated l	lee			
Dishosi	tion of Replacement			,	Estimateu	726			
Possible	e Use by Other Agency		_	Average # of Weeks Per Year 50					
Est. Tra	ade In/Sale Value		_	Average # of Days or Hours Per Week 5					
Estima	ted Sale Value	2,500	=	If Seasonal, Appx. # of Months Per Year					
Schedu	le by Fund								
	Funding Source	FY 19-20	FY	20-21	FY 21-22	FY 22-23	FY 23-24	Total	
TBD	To Be Determined			94,500				94,500	
								-	
								-	
								-	
								-	
Total		-		94,500	-	-	-	94,500	
Equipm	nent Replacing								
Qty	Equipment			Make/N	/lodel	Yr/Age	Cor	nment	
1 4202 - Ford Escape				200	2	17	Will be sold a	t auction	
1 4204 - Ford Escape					2	17	Will be sold at auction		
1	1210 - Ford Escape			200	3	16	Will be sold a	t auction	
Submit	ting Authority					11 Grant	: Funding		
	omitted by Justin Nartk	er					ning Grant Funds	are Required.	
	Position Director of F	ublic Services					% or \$ Match		

1	Equipn	nent Name		2 Form	2 Form of Acquisition						
	Irriga	tion Tech Truck Rep	olacements				X	Purchase Rental			
3	Justific	ation									
	years o	ement of Units 6416, 9405, ld, Unit 9405 is 14 years ol ng to be needed and replac	d, and Unit 941	L7 is 12	2 years o	ld. All three	trucks are rea				
4	Purpos	e			5	Cost					
	х	Scheduled Replacement			Unit	s / Quantity	3	Cost Per Unit	Total Cost		
Ì		Replace Obsolete/Outdate	ed Equipment				ırchase Price	38,800	116,400		
1		Reduce Staff Time / Increa	se Efficiency			Annual	Rental Costs	-	-		
1		Expand Service or New Op	eration			Up-Fit	/ Equipment	3,500	10,500		
		Increase Safety					Misc.	-	-		
		Meet Required Regulation	S				ess Discount	-	-		
		Rental Option Available					Frade In, Etc.	42.200	- 425 000		
	Estimated Useful Life					10	otal Net Cost	42,300	126,900		
6	Disposi	ition of Replacement			7	7 Estimated Use					
	Possible	e Use by Other Agency			Average # of Weeks Per Year 50						
	Estima	ited Trade In Value				Average #	of Days or Hours Per Week 5				
	Estima	ited Sale Value	7,500		If Seasonal, Appx. # of Months Per Year						
8	Schedu	le by Fund									
		Funding Source	FY 19-20	FY	20-21	FY 21-22	FY 22-23	FY 23-24	Total		
	TBD	To Be Determined					84,600	42,300	126,900		
									-		
									-		
									-		
	Total		-		-	-	84,600	42,300	126,900		
9	Equipn	nent Replacing									
		-					1-				
	Qty Equipment					/lodel	Yr/Age		mment		
	1	6416 - Ford F-350 Utility 9405 - Ford F-350 Utility			200		12 14	Will be sold a Will be sold a			
	1	9417 - Ford F-350 Utility			200		12	Will be sold a			
10	Curley	Aine Authorite									
10		ting Authority						Funding			
	Sul	omitted by Justin Nartke Position Director of P	er ublic Services				If Matching Grant Funds are Required, the % or \$ Match				

1 Equipn	nent Name					2 Form	of Acquisition		
Land	scape Pickup Truck	Replaceme	nt			X	Purchase Rental		
3 Justific	ation								
be bet	ement of Unit 9204 which eter utilized as a 1-Ton truck	-			is truck is sh	ared by all di	visions at the Co	orp. Yard and would	
4 Purpos	se			5	Cost				
х	Scheduled Replacement			Unit	s / Quantity	1	Cost Per Unit	Total Cost	
	Replace Obsolete/Outdate	ed Equipment			Pu	ırchase Price	36,000	36,000	
	Reduce Staff Time / Increa	ase Efficiency			Annual	Rental Costs	-	-	
	Expand Service or New Op	eration			Up-Fit	/ Equipment	1,500	1,500	
	Increase Safety					Misc.	-	-	
	Meet Required Regulation	ns			L	ess Discount	-	-	
	Rental Option Available				Less 1	Γrade In, Etc.		-	
	Estimated Useful Life				To	otal Net Cost	37,500	37,500	
6 Dispos	ition of Replacement			7	Estimated L	Jse			
-							And Dr. W		
	e Use by Other Agency ated Trade In Value					_	Veeks Per Year	50	
	ated Trade in Value ated Sale Value	2.500			_	-	ours Per Week Ionths Per Year	5	
ESUIII	ateu sale value	2,500			ii Seasoiiai,	Appx. # or iv	ionilis Per Tear		
8 Schedu	ile by Fund								
	Funding Source	FY 19-20	FY	20-21	FY 21-22	FY 22-23	FY 23-24	Total	
TBD	To Be Determined			37,500				37,500	
								-	
								-	
								-	
—				27.500				-	
Total		-		37,500	-	-	•	37,500	
9 Equipn	nent Replacing								
Qty	Equipment			Make/N	/lodel	Yr/Age	Со	mment	
1	9204- Ford - F-150			200		14	Will be sold a	t auction	
0 Submit	tting Authority					11 Grant	Funding		
	Submitted by Justin Nartker								
Ju						If Matching Grant Funds are Required,			

Position Director of Public Services

the % or \$ Match _____

1	Fauinn	nent Name					2 Form	of Acquisition	
-		ed Patrol Unit Repl	acement				X	Purchase Rental	
3	Justifica	ation							
	MPUs r	ecommends replacing 6 ma otating through while still se vehicles see extreme se	under the man	ufactu	rers war	ranty to cove	er expensive	repairs. Due to t	
4	Purpos	e			5	Cost			
	Х	Scheduled Replacement			Unit	s / Quantity	26	Cost Per Unit	Total Cost
		Replace Obsolete/Outdate	ed Equipment			-	ırchase Price	40,000	1,040,000
		Reduce Staff Time / Increa				Annual	Rental Costs	-	-
		Expand Service or New Op	eration			Up-Fit	/ Equipment	43,000	1,118,000
		Increase Safety					Misc.	-	-
		Meet Required Regulation	IS				ess Discount	-	-
		Rental Option Available					Frade In, Etc.		-
		Estimated Useful Life				Тс	otal Net Cost	83,000	2,158,000
6	Disposi	tion of Replacement			7	Estimated L	Jse		
	Possible	e Use by Other Agency				A	verage # of V	Veeks Per Year	50
		ted Trade In Value					_	ours Per Week	5
	Estima	ted Sale Value	2,500 Each			If Seasonal,	Appx. # of N	lonths Per Year	
8	Schedu	le by Fund							
		,							
		Funding Source	FY 19-20	FY	20-21	FY 21-22	FY 22-23	FY 23-24	Total
	100	General Fund	83,000						83,000
	500	Vehicle Fleet	83,000						83,000
	TBD	To Be Determined			198,000	498,000	498,000	498,000	1,992,000
									-
	Total		166,000	4	198,000	498,000	498,000	498,000	2,158,000
9	Equipm	nent Replacing							
		, ,							
	Qty	Equipment Various MPUs			Make/N Multi		Yr/Age	Will be sold at	nment
		various ivirus			iviuiti	hie		wiii be soid al	i auction
10	Submit	ting Authority					11 Grant	Funding	
10		omitted by Justin Nartke	ar						
	Jul	•	ublic Services					ing Grant Funds or \$ Match	are Required,

1 Equipn	nent Name					2 Form	of Acquisition	
Darks	Maintenance Wor	kor Truck R	onla	remen	+	X	Purchase	
		KCI II UCK K	Сріа				Rental	
3 Justific	ation							
-	ement of Unit 6407, which are going to be needed ar						_	age where major
4 Purpos	e			5	Cost			
Х	Scheduled Replacement			Unit	s / Quantity	1	Cost Per Unit	Total Cost
	Replace Obsolete/Outdat	ed Equipment			Pu	ırchase Price	35,000	35,000
	Reduce Staff Time / Incre	ase Efficiency			Annual	Rental Costs	-	-
	Expand Service or New O	peration			Up-Fit	/ Equipment	9,000	9,000
	Increase Safety					Misc.	-	-
	Meet Required Regulation	าร			L	ess Discount	-	-
	Rental Option Available				Less 7	Γrade In, Etc.		-
	Estimated Useful Life				To	otal Net Cost	44,000	44,000
6 Dispos	ition of Replacement			7	Estimated L	Jse		
Possibl	e Use by Other Agency				A	verage # of W	/eeks Per Year	50
	ited Trade In Value					_	ours Per Week	5
Estima	ited Sale Value	2,000			_	-	onths Per Year	
8 Schodi	ile by Fund						_	
8 Scriedo	ne by runu							
	Funding Source	FY 19-20	FY	20-21	FY 21-22	FY 22-23	FY 23-24	Total
TBD	To Be Determined						44,000	44,000
100	General Fund	16,950						16,950
232	CFD #5	16,950						16,950
500	Vehicle Fleet	10,100						10,100
Total		44,000		-	-	-	44,000	88,000
9 Equipn	nent Replacing							
Qty	Equipment			Make/N	/lodel	Yr/Age	Con	nment
1	6407 - Ford F-350 Utilit			200		18	Will be sold at	
10 Submit	ting Authority					11 Grant	Funding	
Sul	Submitted by Justin Nartker					If Match	ing Grant Funds	are Required,

Position Director of Public Services

the % or \$ Match _____

1	Equipm	ent Name					2 Form	of Acquisition	
	Parks	Supervisor Truck R	eplacemen	it			X	Purchase Rental	
3 .	Justific	ation							
l	reaches	rrently has 109,035 miles as 20 years old.	and is reaching	end o		e unit is 17 ye	ears old and s	hould be replac	ed before it
4	Purpos	e			5	Cost			
	X	Scheduled Replacement			Unit	s / Quantity	1	Cost Per Unit	Total Cost
		Replace Obsolete/Outdate	ed Equipment			Pu	ırchase Price	30,000	30,000
_		Reduce Staff Time / Increa	se Efficiency			Annual	Rental Costs	-	-
_		Expand Service or New Op	eration			Up-Fit	/ Equipment	1,500	1,500
_		Increase Safety					Misc.	-	-
_		Meet Required Regulation	S				ess Discount	-	-
_		Rental Option Available				———	Frade In, Etc.		-
		Estimated Useful Life				To	otal Net Cost	31,500	31,500
6	Disposi	tion of Replacement			7	Estimated U	Jse		
	Estima Estima	e Use by Other Agency ted Trade In Value ted Sale Value	2,500			Average #	of Days or Ho	veeks Per Year ours Per Week onths Per Year	50 5
		Funding Source	FY 19-20	FY	20-21	FY 21-22	FY 22-23	FY 23-24	Total
	TBD	To Be Determined			31,500				31,500
									-
L									-
F									-
L	Total				31,500		_		31,500
	TOTAL		-		31,300	-	-	-	31,300
9	Equipm	ent Replacing							
	Qty	Equipment			Make/N	/lodel	Yr/Age	Coi	mment
	1	6202 - Ford F-150			200	0	17	Will be sold a	t auction
10	Submit	ting Authority					11 Grant	Funding	
		Submitted by Justin Nartker					If Match	ing Grant Funds	aro Poquirod

Position Director of Public Services

If Matching Grant Funds are Required, the % or \$ Match _____

1 Equipr	nent Name					2 Form	of Acquisition		
PD S	upport Vehicle Repl	acement				X	Purchase Rental		
3 Justific	ation								
-	ement of Unit 5207 which to source.	currently has 7	8,918	miles. Ur	nit is 17 years	s old and part	s are becoming	obsolete and	
4 Purpos	e			5	Cost				
х	Scheduled Replacement			Unit	s / Quantity	1	Cost Per Unit	Total Cost	
	Replace Obsolete/Outdate	ed Equipment			Pu	ırchase Price	30,000	30,000	
	Reduce Staff Time / Increa	se Efficiency			Annual	Rental Costs	-	-	
	Expand Service or New Op	eration			Up-Fit	/ Equipment	1,500	1,500	
	Increase Safety					Misc.	-	-	
	Meet Required Regulation	ıs				ess Discount	-	-	
	Rental Option Available					Frade In, Etc.		-	
	Estimated Useful Life				To	otal Net Cost	31,500	31,500	
6 Dispos	ition of Replacement			7	Estimated L	Jse			
Possibl	e Use by Other Agency				Δ	verage # of W	/eeks Per Year	50	
	ated Trade In Value					_	ours Per Week	5	
	ated Sale Value	2,500			_	-	Ionths Per Year		
					•	• •			
8 Schedu	ile by Fund								
	Funding Source	FY 19-20	FY	20-21	FY 21-22	FY 22-23	FY 23-24	Total	
TBD	To Be Determined			31,500				31,500	
								-	
								-	
								-	
Total		_		31,500	_	-	-	31,500	
				,,,,,,				,	
9 Equipr	nent Replacing								
Qty	Equipment			Make/N	/lodel	Yr/Age	Со	mment	
1	5207 - Ford Escape			200	2	17	Will be sold a	t auction	
10 Submi	ting Authority					11 Grant	Funding		
Su	Submitted by Justin Nartker					If Matching Grant Funds are Required,			

Position Director of Public Services

the % or \$ Match _____

1	Fauinn	nent Name					2 Form	of Acquisition			
-							X	Purchase			
	Pierc	e Tiller Truck Replac	ement					Rental			
3	Justific	ation									
Ì	Unit cu	rrently has 63,121 miles ar	nd has been in	service	for 10 y	ears. During	FY 18/19 the	ere has been son	ne major repairs to		
	this un	it and the reserve ladder tr	uck that is 22 y	ears o	ld. Fleet	has met witl	h the Fire De				
	primar	y lifespan and a 10 year res	erve lifespan is	best f	for front	line Fire App	aratus.				
4	Purpos	е			5	Cost					
	х	Scheduled Replacement			Unit	s / Quantity	1	Cost Per Unit	Total Cost		
		Replace Obsolete/Outdate	ed Equipment				ırchase Price	1,600,000	1,600,000		
		Reduce Staff Time / Increa				Annual	Rental Costs	-	-		
		Expand Service or New Op				Up-Fit	/ Equipment	-	-		
		Increase Safety					Misc.	-	-		
		Meet Required Regulation	ıs			L	ess Discount.	-	-		
		Rental Option Available				Less	Гrade In, Etc.		-		
		Estimated Useful Life				To	tal Net Cost	1,600,000	1,600,000		
6	Dispos	ition of Replacement			7	Estimated U	Jse				
	Possibl	e Use by Other Agency				Δ	verage # of V	Veeks Per Year	52		
		e ose by Other Agency					_	ours Per Week	7		
		ated Sale Value	15,000			_	-	Ionths Per Year	<u> </u>		
•	C .ll	l. b. ed						•			
8	Scheau	ile by Fund									
		Funding Source	FY 19-20	FY	20-21	FY 21-22	FY 22-23	FY 23-24	Total		
		To Be Determined		1,	600,000				1,600,000		
İ									-		
									-		
									-		
	Total	<u> </u>	-	1,6	500,000	-	-	-	1,600,000		
9	Equipn	nent Replacing							<u> </u>		
	Qty	Equipment			Make/N		Yr/Age		mment		
	1	2731 - Pierce Quantum	ıııer		200 199		10 22	Will become Will be sold a			
	1	2732 - HME Quint			133	,	22	vviii be soid d	Lauction		
10		ting Authority					11 Grant	Funding			
	Sul	omitted by Justin Nartke Position Director of P	er Jublic Services					ning Grant Funds	s are Required,		
		i daition Director Of P	abile selvices				lile 7	the % or \$ Match			

1 Equipm	nent Name					2 Form	of Acquisition	
Publi	c Services Superviso	or Truck Re	place	ement	s	x	Purchase Rental	
3 Justifica	ation							
are 14	ement of Units 4205, 7207 years old and Unit 7207 is I and replacing before thes	13 years old. A	ll three	e trucks a	are reaching			
4 Purpos	e			5	Cost			
х	Scheduled Replacement			Unit	s / Quantity	3	Cost Per Unit	Total Cost
	Replace Obsolete/Outdate	ed Equipment				ırchase Price	36,000	108,000
	Reduce Staff Time / Increa	se Efficiency			Annual	Rental Costs	-	-
	Expand Service or New Op	eration			Up-Fit	/ Equipment	1,500	4,500
-	Increase Safety					Misc.	-	-
	Meet Required Regulation	IS				ess Discount	-	-
	Rental Option Available					Trade In, Etc.		-
	Estimated Useful Life		_		To	otal Net Cost	37,500	112,500
6 Disposi	tion of Replacement			7	Estimated l	Jse		
Possible	e Use by Other Agency				Δ	verage # of V	Veeks Per Year	50
	ited Trade In Value		-			_	ours Per Week	5
	ted Sale Value	5,000	-		_	-	Nonths Per Year	
O Cabadu	la hy Fund	<u> </u>	_				-	
s Scheau	le by Fund							
	Funding Source	FY 19-20	FY	20-21	FY 21-22	FY 22-23	FY 23-24	Total
TBD	To Be Determined					75,000	37,500	112,500
								-
								-
								-
Total		-		-	-	75,000	37,500	112,500
9 Equipm	nent Replacing		•					
Qty	Equipment			Make/N		Yr/Age		mment
1	4205 - Ford F-150 7207 - Ford F-150			200		14 13	Will be sold a Will be sold a	
1	9202 - Ford F-150			200		14	Will be sold a	
	ting Authority					11 Grant	Funding	
Suk	omitted by Justin Nartko Position Director of P	er ublic Services					ning Grant Funds 6 or \$ Match	s are Required,

	 •	1 N						•	- C A 1-111	
1	Equipm	nent Name					2 F		of Acquisition	
	Tvpe	III Fire Engine Repla	cement				_	Х	Purchase	
	- 715 -						_		Rental	
3	Justific	ation								
		pe III Fire Engines are reach	-	_						•
	and hav	ve come up with a 3 year re	eplacement scr	nedule	since th	e unit are re	aching t	ne en	id of their usefu	l life.
4	Purpos	<u> </u>			5	Cost				
-	· u.pos	_								
	Х	Scheduled Replacement			Unit	s / Quantity	3		Cost Per Unit	Total Cost
		Replace Obsolete/Outdate					ırchase		429,000	1,287,000
		Reduce Staff Time / Increa	-			Annual			-	-
		Expand Service or New Op	eration			Up-Fit	/ Equipr		-	-
		Increase Safety						Misc.	-	-
		Meet Required Regulation	S				ess Disc		-	-
		Rental Option Available					Frade In			-
		Estimated Useful Life				10	otal Net	Cost	429,000	1,287,000
6	Disposi	tion of Replacement			7	Estimated U	Jse			
	Dossible	e Use by Other Agency				٨	vorago i	# of \^	Veeks Per Year	52
		ted Trade In Value					_		ours Per Week	7
		ted Sale Value	15,000						Ionths Per Year	
			25,000							_
8	Schedu	le by Fund								
		Frankling Correct	EV 10 20	F.V.	20.24	EV 24 22	EV 22	- 22	EV 22. 24	Tatal
		Funding Source	FY 19-20	FY.	20-21	FY 21-22	FY 22	-23	FY 23-24	Total
	TBD	To Be Determined			429,000	429,000	429	,000		1,287,000
										-
										-
										-
	Total		-	4	29,000	429,000	429.	,000	-	1,287,000
						123,000	,			1,207,000
9	Equipn	nent Replacing								
	Qty	Equipment			Make/N	/lodel	Yr/A	ge	Co	mment
	1	2684 - West Mark Type	III		200	3	16	j	Will be sold a	t auction
	1	2685 - West Mark Type	III	•	200	5	14		Will be sold a	t auction
	1	2686 - West Mark Type	III		200	5	14		Will be sold a	t auction
10	Submit	ting Authority					11 (Grant	Funding	
			· ·						<u>-</u>	
	Sur	Submitted by Justin Nartker					If N	∕latch	ing Grant Fund	s are Required,

Position Director of Public Services

the % or \$ Match _____

Equipn	nent Name					2 Form	of Acquisition	
Vacto	or Truck					X	_ Purchase _ Rental	
Justific	ation							
	y of Rocklin acquired the c The current Vactor truck n			•		•		•
Purpos	e			5	Cost			
х	Scheduled Replacement			Unit	s / Quantity	1	Cost Per Unit	Total Cost
Х	Replace Obsolete/Outdat	ed Equipment			Pu	ırchase Price	400,000	400,000
	Reduce Staff Time / Incre	ase Efficiency			Annual	Rental Cost	s -	-
	Expand Service or New O	peration			Up-Fit	/ Equipmen	t 1,500	1,500
	Increase Safety					Misc		-
	Meet Required Regulation	ns				ess Discoun		-
	Rental Option Available					Trade In, Etc		<u>-</u>
	Estimated Useful Life	15 yrs			To	otal Net Cos	t 401,500	401,500
Dispos	ition of Replacement			7	Estimated l	Jse		
Possible	e Use by Other Agency				А	verage # of	Weeks Per Year	45
	ated Trade In Value					_	Hours Per Week	5
Estima	ated Sale Value	65,000			_		Months Per Year	
Schedu	ıle by Fund							
	Funding Source	FY 19-20	FY 2	0-21	FY 21-22	FY 22-23	FY 23-24	Total
201	Gas Taxes	54,090						54,090
210	Sales Tax	54,090						54,090
232	CFD #5	72,120						72,120
235	L&L2	180,300						180,300
500	Vehicle Fleet	40,900						40,900
Total		401,500		-	-	-	-	401,500
Equipn	nent Replacing							
Qty	Equipment			Make/	Model	Yr/Age	Cor	nment
1	Vactor			Ster		11 yrs	Will be sold at	
						-		
	tting Authority					11 Gran	t Funding	
Sul	bmitted by Justin Nartk						hing Grant Funds	are Required,

Fauipn	nent Name					2 Form	of Acquisition	
	nteer Vehicle Repla	cements				X	Purchase Rental	
Justific	ation							
and Un	ement is Units 5212 and 5. it 5208 is 17 years old. Un d a number of major repail ement is recommended.	it 5212 is the p	rimary	vehicle i	used by the F	Public Safety	Volunteers has hi	gh mileage and
Purpos	e			5	Cost			
Х	Scheduled Replacement			Unit	s / Quantity	2	Cost Per Unit	Total Cost
-	Replace Obsolete/Outdat	ed Equipment				ırchase Price	30,000	60,000
	Reduce Staff Time / Incre				Annual	Rental Costs	· -	-
-	Expand Service or New O	peration			Up-Fit	/ Equipment	7,500	15,000
	Increase Safety					Misc.	-	-
	Meet Required Regulation	ns			L	ess Discount	-	-
	Rental Option Available				Less	Trade In, Etc.		
	Estimated Useful Life	!	_		To	tal Net Cost	37,500	75,000
Disposi	ition of Replacement			7	Estimated U	Jse		
- · · · · ·						11 - 5 \	/	
	e Use by Other Agency Ited Trade In Value	-	-			_	Veeks Per Year ours Per Week	50 5
	ited Trade III value	3,000	-		_	=	lonths Per Year	э
Lociiiio		3,000	-		ii ocusoriai,	тррх. п от т		
Schedu	le by Fund							
	Funding Source	FY 19-20	FY	20-21	FY 21-22	FY 22-23	FY 23-24	Total
TBD	To Be Determined			37,500		_	37,500	75,000
								-
Tatal				27.500			27.500	-
Total		-		37,500	-	-	37,500	75,000
Equipm	nent Replacing							
Qty	Equipment			Make/N	Model	Yr/Age	Com	ment
1	5212 - Ford Escape			200	17	12	Will be sold at	auction
1	5208 - Ford Ranger			200)2	17	Will be sold at	auction
Submit	bmitting Authority					11 Grant Funding		
Suk	omitted by Justin Nartk		If Matching Grant Funds are Required					

Position Director of Public Services

If Matching Grant Funds are Required, the % or \$ Match _____

115 of 126

Capital Equipment

Capital Equipment	Div.	Fund	2019-2020	2020-2021	2021-2022	2022-2023	2023-2024	Unfunded	Total
Сарітаї Ефігріпент	DIV.	runu	Budget	Budget	Budget	Budget	Budget	Official	Total
SCBA and Breathing Air Compressor	503	304	334,700	-	-	-	-	-	334,700
Use of Force Video Simulator	401	242	200,000	-	-	-	-	-	200,000
Fire: Engine Equipment, Hose, and Rescue	503	304	56,600	1	-	-	-	-	56,600
									-
									-
									=
									-
									-
									-

Total Equipment 591,300 - - - - - 591,300

1 Equ	uipment Name		2 Form	of Acquisition		
SC	CBA and Breathing Air Compressor		X	Purchase Rental		
3 Jus	tification					
ma sev	e Current Self Contained Breathing Apparatus (So intenance and service. New SCBA's provide for veral failures resulting in long down time and rep partment. The current blast chamber and comp	greater Firefighter sa air costs. This is the	fety. The cu only breath	irrent compressor h ing air compressor i	as experienced in the	
4 Pur	rpose	5 Cost				
)	X Scheduled Replacement	Units / Quantity	1	Per Unit Cost	Total Cost	
	Replace Obsolete/Outdated Equipment Reduce Staff Time / Increase Efficiency		chase Price ental Costs	334,700 -	334,700	
	Expand Service or New Operation Increase Safety		Equipment Misc.	-	-	
	Meet Required Regulations Rental Option Available		ss Discount	-	-	
	Estimated Useful Life 15 yrs		Less Trade In, Etc Total Net Cost 334,700 334			
6 Dis	position of Replacement	7 Estimated Us	e			
Po	ossible Use by Other Agency Estimated Trade In Value Estimated Sale Value	Average #	of Days or	Weeks Per Year Hours Per Week Months Per Year	52	
3 Sch	nedule by Fund					
	Fund Funding Source			Cost	Requested	
	304 Capital Construction		3	334,700	334,700	
	If Matching Funds are Required, \$ or % Ma	tch		Total	334,700	
9 Equ	uipment Replacing					
Q	ty Equipment	Make/Model	Yr/Age	Comn	nent	
	1 Bauer Compressor SCBA	Bauer	14	3 repairs in the la	st 3 years	
0 Sub	omitting Authority		11 CIP Co	mmittee Notes		
	Submitted by William Hack					
	Position Fire Chief					

1	1 Equipment Name					2 Form of Acquisition						
	Use of Force Video Simulator					X Purchase Rental						
3	Justific	ustification										
	This simulator provides invaluable reality based scenario training including use of force, decision making and deescalation. New scenarios, provided by the manufacturer, are added on a regular basis.											
4	Purpose			5 Cost								
	Scheduled Replacement Replace Obsolete/Outdated Equipment Reduce Staff Time / Increase Efficiency Expand Service or New Operation X Increase Safety Meet Required Regulations Rental Option Available Estimated Useful Life			Purchase Price Annual Rental Costs Up-Fit / Equipment Misc. Less Discount Less Trade In, Etc. Total Net Cost		Per Unit Cost 200,000 200,000	Total Cost					
6	6 Disposition of Replacement			7 Estimated Use	2							
Possible Use by Other Agency Estimated Trade In Value Estimated Sale Value 8 Schedule by Fund				Average # of Weeks Per Year Average # of Days or Hours Per Week If Seasonal, Appx. # of Months Per Year								
0	Juleau	ne by runu										
	Fund Funding Source 242 Asset Forfeiture					Cost	200,000 - -					
		If Matching Funds are Required, \$ or % N	√lat <u>c</u>	ı		Total	200,000					
9	Equipn	nent Replacing										
	Qty	Qty Equipment		Make/Model	ke/Model Yr/Age Comment		nent					
10	Submit	ting Authority			11 CIP Co	mmittee Notes						
	Sub	mitted by Chad Butler Position Chief of Police										

1	Equipment Name	2 Form of Acquisition									
	Fire: Engine Equipment, Hose, and Res	X Purchase									
	Equipment		Rental								
	Includes equipment and fire hose needed to supply the new fire truck, as well as rescue equipment necessary for emergency situations at Quarry Park.										
4	Purpose	5 Cost									
6	Scheduled Replacement X Replace Obsolete/Outdated Equipment Reduce Staff Time / Increase Efficiency X Expand Service or New Operation X Increase Safety Meet Required Regulations Rental Option Available Estimated Useful Life Disposition of Replacement	Purchase Pric Annual Rental Cost Up-Fit / Equipmen Misc Less Discoun Less Trade In, Etc Total Net Cos		Per Unit Cost 56,600 56,600	Total Cost 56,600 56,600						
8	Possible Use by Other Agency Estimated Trade In Value Estimated Sale Value Schedule by Fund	Average # of Weeks Per Year Average # of Days or Hours Per Week If Seasonal, Appx. # of Months Per Year									
	Fund Funding Source 304 Capital Construction			Cost	Requested 56,600 - -						
	If Matching Funds are Required, \$ or % Mat	ch		Total	56,600						
9	Equipment Replacing										
	Qty Equipment	Make/Model	Yr/Age	Comn	nent						
10	Submitting Authority	11 CIP Committee Notes									
	Submitted by William Hack Position Fire Chief										

PLAN, POLICIES, AND PROCESS

THIS PAGE LEFT INTENTIONALLY BLANK

CAPITAL IMPROVEMENT PLAN

Throughout the course of a year the various City departments identify and compile lists of capital improvement projects/capital equipment requests that are then submitted during the budget process. In order to systematically review and evaluate these yearly requests, a Capital Improvement Plan (CIP) has been developed to prioritize capital project and equipment requests. The Capital Improvement Plan (CIP) is a planning document that sets forth the City's capital improvements to ensure that the municipal infrastructure, facilities, and equipment are appropriate and adequate to serve the needs of the citizens of Rocklin. The process includes:

- Creating a CIP Committee to review and evaluate requests and generate annual reports
- CIP project definition
- Identifying project criteria/ranking
- Developing standard forms/policies and timeline for capital requests

COMMITEE

The CIP Committee is comprised of the following staff representing various departments.

Steven Rudolph, City Manager
Kim Sarkovich, Assistant City Manager/CFO
Marc Mondell, Assistant City Manager
Justin Nartker, Public Services, Director
Karen Garner, Parks and Recreation, Director
William Hack, Fire Chief
Chad Butler, Police Chief
Karen Egyud, Public Services Administrative Supervisor

The responsibilities of the committee include:

- Monitor and recommend policies
- Establish and follow CIP planning calendar
- Recommend prioritization of projects/equipment
- Prepare annual 5-year Capital Improvement Plan
- Ensure all projects/equipment are adequately funded prior to commencement
- Ensure all projects are bid out in accordance with city policy and procedure

CIP PROJECT

A CIP project is defined as and must include the following:

- Relatively high monetary value (greater than \$5,000 for grants, \$10,000 for equipment, and \$100,000 for capital projects)
- Long life (greater than five years)
- Results in the creation or revitalization of a capital asset.

Some examples of a CIP project would be remodeling or expansion of existing facilities, purchasing vehicles and other large equipment, and street construction or reconstruction.

DETERMINE PROJECT CRITERIA

Projects are prioritized by the committee based on City critical objectives and strategies, the General Plan & Strategic Plan, special studies and reports, City Council and department priorities, and anticipated funding sources. Projects are also evaluated based on the following criteria:

- Capital Costs
- Operating Costs
- Priority Classification
- Useful Life Expectancy
- Revenues
- Funding Source
- Public Perception
- Environmental Health/Safety

Once all of the project requests have been evaluated by the CIP Committee, they will be reviewed by Senior Staff for comments and sent back to the CIP Committee. Upon final review by the committee, the findings will be compiled into the CIP Annual Report for Council's review.

STANDARD FORMS/POLICIES

To streamline the process and bring uniformity in content, standard forms were created to use when submitting a capital project/equipment request for consideration. They consist of:

- Capital Project Request
- Capital Project Request for Equipment or Major Rental
- Capital Improvement Prioritization Worksheet

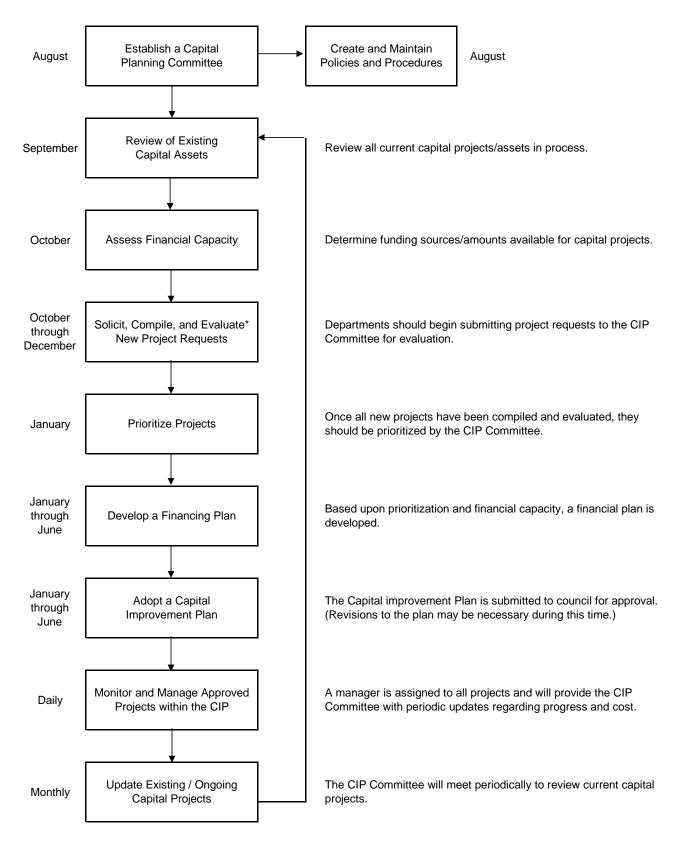
The forms above, along with the CIP policies and the process timeline, have been attached for your review.

Capital Improvement Plan (CIP) Policies City of Rocklin

- 1. Annually review and monitor the state of the City's capital equipment and infrastructure, setting priorities for its replacement and renovation based on needs, funding alternatives, and availability of resources. The City will develop a five year plan for capital improvements, update it annually, and make all capital improvements in accordance with the plan.
- 2. The City will maintain its physical assets at a level adequate to protect the City's capital improvement and to minimize future maintenance and replacement costs. The Capital Budget will provide for adequate maintenance and orderly replacement of capital assets from current revenues where possible.
- 3. The Capital Budget represents only the first year of the CIP. The primary difference between the Capital Budget and the CIP is that, through the annual Budget Resolution passed by the City Council, the Capital Budget legally authorizes expenditures during the upcoming fiscal year. The CIP includes the first year projections as well as future projects for which financing has not been secured or legally authorized. The funding allocation for future years of the CIP is therefore subject to change.
- 4. Capital projects will conform to the following criteria:
 - A. will be part of an approved Capital Improvement Plan
 - B. will contain a statement of fiscal impact (including funding sources and estimated costs)
 - C. will be selected according to the established Capital Improvement Plan
 - D. will have an assigned project manager.
- Once the projects are evaluated by the CIP Committee they will be reviewed by Senior Staff for comments and sent back to the CIP Committee. Upon final review by the CIP Committee the findings will be compiled into the CIP Annual Report.

THIS PAGE LEFT INTENTIONALLY BLANK

CAPITAL IMPROVEMENT PLAN (CIP) TIMELINE



^{*} The evaluation process should encompass all related project and asset costs including future associated operating, overhead, and maintenance costs.

THIS PAGE LEFT INTENTIONALLY BLANK